

The Top-Selling, De Facto Guide to SOA Now Updated with New Content and Coverage of Microservices!

# SECOND EDITION Service-Oriented Architecture

Analysis and Design for Services and Microservices

ServiceTech

O (O) PRESS

PRENTICE HALL Thomas Erl

With contributions by Paulo Merson and Roger Stoffers

FREE SAMPLE CHAPTER SHARE WITH OTHERS

in

# Service-Oriented Architecture

This page intentionally left blank

# Service-Oriented Architecture

Analysis and Design for Services and Microservices

## Thomas Erl

## With contributions by Paulo Merson and Roger Stoffers



BOSTON • COLUMBUS • INDIANAPOLIS • NEW YORK • SAN FRANCISCO AMSTERDAM • CAPE TOWN • DUBAI • LONDON • MADRID • MILAN • MUNICH PARIS • MONTREAL • TORONTO • DELHI • MEXICO CITY • SAO PAULO SIDNEY • HONG KONG • SEOUL • SINGAPORE • TAIPEI • TOKYO



Many of the designations used by manufacturers and sellers to distinguish their products are claimed as trademarks. Where those designations appear in this book, and the publisher was aware of a trademark claim, the designations have been printed with initial capital letters or in all capitals.

The authors and publisher have taken care in the preparation of this book, but make no expressed or implied warranty of any kind and assume no responsibility for errors or omissions. No liability is assumed for incidental or consequential damages in connection with or arising out of the use of the information or programs contained herein.

For information about buying this title in bulk quantities, or for special sales opportunities (which may include electronic versions; custom cover designs; and content particular to your business, training goals, marketing focus, or branding interests), please contact our corporate sales department at corpsales@pearsoned.com or (800) 382-3419.

For government sales inquiries, please contact governmentsales@pearsoned.com.

For questions about sales outside the U.S., please contact intlcs@pearsoned.com.

Visit us on the Web: informit.com/ph

Library of Congress Control Number: 2016952031

Copyright © 2017 Arcitura Education Inc.

All rights reserved. Printed in the United States of America. This publication is protected by copyright, and permission must be obtained from the publisher prior to any prohibited reproduction, storage in a retrieval system, or transmission in any form or by any means, electronic, mechanical, photocopying, recording, or likewise. For information regarding permissions, request forms and the appropriate contacts within the Pearson Education Global Rights & Permissions Department, please visit www.pearsoned.com/permissions/.

ISBN-13: 978-0-13-385858-7 ISBN-10: 0-13-385858-8

First printing: December 2016

Publisher Mark Taub

Editor-in-Chief Greg Wiegand

Senior Acquisitions Editor Trina MacDonald

Managing Editor Sandra Schroeder

Senior Project Editors Lori Lyons Betsy Gratner

Copyeditors Paula Lowell Language Logistics Infinet Creative Group Maria Lee Teejay Keepence

Indexer Cheryl Lenser

Proofreaders Williams Woods Publishing Abigail Gavin Melissa Mok Kam Chiu Mok Shivapriya Nagaraj Catherine Shaffer Pamela Janice Yau Maria Lee

Editorial Assistant Olivia Basegio

**Cover Design** Thomas Erl

**Photos** Thomas Erl

Cover Compositor Chuti Prasertsith

Compositor Bumpy Design

Graphics Jasper Paladino Zuzana Cappova Infinite Creative Group Spencer Fruhling Tami Young Demian Richardson Kan Kwai Lui Briana Lee

Educational Content Development Arcitura Education Inc. To Markus, who recently joined our team with a keen sense of curiosity and a relentless desire to analyze and redesign even the most micro of things. —Thomas Erl This page intentionally left blank

# **Contents at a Glance**

CHAPTER 1: Introduction	 	1
CHAPTER 2: Case Study Backgrounds	 	

## **PART I: FUNDAMENTALS**

CHAPTER 3: Understanding Service-Orientation1	9
CHAPTER 4: Understanding SOA5	9
CHAPTER 5: Understanding Layers with Services and Microservices11	1

### PART II: SERVICE-ORIENTED ANALYSIS AND DESIGN

CHAPTER 6: Analysis and Modeling with Web Services and Microservices
CHAPTER 7: Analysis and Modeling with REST Services and Microservices
CHAPTER 8: Service API and Contract Design with Web Services191
CHAPTER 9: Service API and Contract Design with REST Services and Microservices
CHAPTER 10: Service API and Contract Versioning with Web Services and REST Services

## **PART III: APPENDICES**

APPENDIX A: Service-Orientation Principles Reference	289
APPENDIX B: REST Constraints Reference	305
APPENDIX C: SOA Design Patterns Reference	.317
APPENDIX D: The Annotated SOA Manifesto	367
About the Author	383
Index	384

This page intentionally left blank

## Contents

Acknowledgments xix		
Reader Services		
CHAPTER 1: Introduction1		
1.1 How Patterns Are Used in this Book		
1.2 Series Books That Cover Topics from the First Edition4		
1.3 How this Book Is Organized       6         Part I: Fundamentals       6         Chapter 3, Understanding Service-Orientation.       6         Chapter 4, Understanding SOA       6         Chapter 5, Understanding Layers with Services and Microservices       6         Part II: Service-Oriented Analysis and Design.       7         Chapter 6, Analysis and Modeling with Web Services and       7         Chapter 7, Analysis and Modeling with REST Services and       7         Microservices       7         Chapter 8, Service API and Contract Design with REST Services       7         Chapter 9, Service API and Contract Design with REST Services       7         Chapter 10, Service API and Contract Versioning with Web Services       7		
and REST Services		
1.4 Page References and Capitalization for Principles, Constraints, and Patterns		

Additional Information9
Symbol Legend
Updates, Errata, and Resources (www.servicetechbooks.com)9
Service-Orientation (www.serviceorientation.com)10
What Is REST? (www.whatisrest.com)
Referenced Specifications (www.servicetechspecs.com) 10
SOASchool.com <sup>®</sup> SOA Certified Professional (SOACP)10
CloudSchool.com™ Cloud Certified Professional (CCP)10
BigDataScienceSchool.com™ Big Data Science Certified
Professional (BDSCP)11
Notification Service11
CHAPTER 2: Case Study Backgrounds
2.1 How Case Studies Are Used
2.2 Case Study Background #1: Transit Line Systems, Inc 14
2.3 Case Study Background #2: Midwest University Association15

## **PART I: FUNDAMENTALS**

CHAPTER 3: Understanding Service-Orientation	19
3.1 Introduction to Service-Orientation	20
Services in Business Automation	21
Services Are Collections of Capabilities	22
Service-Orientation as a Design Paradigm	24
Service-Orientation Design Principles	26
3.2 Problems Solved by Service-Orientation	29
Silo-based Application Architecture	29
It Can Be Highly Wasteful.	31
It's Not as Efficient as It Appears	32
It Bloats an Enterprise	32
It Can Result in Complex Infrastructures and Convoluted	
Enterprise Architectures	33
Integration Becomes a Constant Challenge	34
The Need for Service-Orientation	34

## Contents

	Increased Amounts of Reusable Solution Logic	35
	Reduced Amounts of Application-Specific Logic	36
	Reduced Volume of Logic Overall	36
	Inherent Interoperability	37
3.3	B Effects of Service-Orientation on the Enterprise	38
	Service-Orientation and the Concept of "Application"	38
	Service-Orientation and the Concept of "Integration"	40
	The Service Composition	42
3.4	Goals and Benefits of Service-Oriented Computing	43
	Increased Intrinsic Interoperability	44
	Increased Federation	
	Increased Vendor Diversification Options	
	Increased Business and Technology Domain Alignment	
	Increased Organizational Agility	
0.5	5 Four Pillars of Service-Orientation.	
3.0	Teamwork	
	Education	
	Discipline	
	Balanced Scope.	
CHAPTER 4: U	Jnderstanding SOA	59
Int	roduction to SOA	60
4.1	The Four Characteristics of SOA	61
	Business-Driven	61
	Vendor-Neutral	63
	Enterprise-Centric	66
	Composition-Centric	68
	Design Priorities	69
4.2	2 The Four Common Types of SOA	70
	Service Architecture	71
	Service Composition Architecture	77
	Service Inventory Architecture	83

## xi

4.3	The End Result of Service-Orientation and SOA
4.4	SOA Project and Lifecycle Stages
	Methodology and Project Delivery Strategies
	SOA Project Stages
	SOA Adoption Planning
	Service Inventory Analysis
	Service-Oriented Analysis (Service Modeling)
	Step 1: Define Business Automation Requirements
	Step 2: Identify Existing Automation Systems
	Step 3: Model Candidate Services
	Service-Oriented Design (Service Contract)
	Service Logic Design
	Service Development
	Service Testing
	Service Deployment and Maintenance
	Service Usage and Monitoring
	Service Discovery
	Service Versioning and Retirement106
	Project Stages and Organizational Roles107

5.1 Introduction to Service Layers
5.2 Breaking Down the Business Problem
Functional Decomposition115
Service Encapsulation116
Agnostic Context
Agnostic Capability119
Utility Abstraction120
Entity Abstraction121
Non-Agnostic Context122
Micro Task Abstraction and Microservices
Process Abstraction and Task Services

5.3 Building Up the Service-Oriented Solution 124
Service-Orientation and Service Composition
Capability Composition and Capability Recomposition127
Capability Composition
Capability Composition and Microservices
Capability Recomposition
Logic Centralization and Service Normalization

## PART II: SERVICE-ORIENTED ANALYSIS AND DESIGN

6.1	Web Service Modeling Process
	Case Study Example141
	Step 1: Decompose the Business Process
	(into Granular Actions)
	Case Study Example142
	Step 2: Filter Out Unsuitable Actions
	Case Study Example145
	Step 3: Define Entity Service Candidates146
	Case Study Example146
	Step 4: Identify Process-Specific Logic149
	Case Study Example149
	Step 5: Apply Service-Orientation
	Step 6: Identify Service Composition Candidates
	Case Study Example
	Step 7: Analyze Processing Requirements
	Case Study Example152
	Step 8: Define Utility Service Candidates
	Case Study Example154
	Step 9: Define Microservice Candidates
	Case Study Example155
	Step 10: Apply Service-Orientation
	Step 11: Revise Service Composition Candidates156
	Case Study Example
	Step 12: Revise Capability Candidate Grouping

7.1	REST Service Modeling Process	)
	Case Study Example	2
	Step 1: Decompose Business Process (into Granular Actions)164	1
	Case Study Example	
	Step 2: Filter Out Unsuitable Actions	5
	Case Study Example	5
	Step 3: Define Entity Service Candidates	3
	Case Study Example	
	Step 4: Identify Process-Specific Logic	
	Case Study Example	
	Step 5: Identify Resources	)
	Case Study Example	1
	Step 6: Associate Service Capabilities with Resources	
	and Methods	2
	Case Study Example	3
	Step 7: Apply Service-Orientation	1
	Case Study Example	1
	Step 8: Identify Service Composition Candidates	ō
	Case Study Example	Ĵ
	Step 9: Analyze Processing Requirements	
	Case Study Example	7
	Step 10: Define Utility Service Candidates (and Associate	
	Resources and Methods)178	
	Case Study Example	)
	Step 11: Define Microservice Candidates (and Associate	
	Resources and Methods)	
	Case Study Example	
	Step 12: Apply Service-Orientation	
	Step 13: Revise Candidate Service Compositions	
	Case Study Example	2
	Step 14: Revise Resource Definitions and Capability	_
	Candidate Grouping	2

-	7.2 Additional Considerations
	Uniform Contract Modeling and REST Service Inventory
	Modeling
	REST Constraints and Uniform Contract Modeling
	REST Service Capability Granularity
	Resources vs. Entities

8.1	Service Model Design Considerations1	93
	Entity Service Design1	193
	Utility Service Design1	94
	Microservice Design1	96
	Task Service Design1	96
	Case Study Example1	98
8.2	Web Service Design Guidelines	08
	Apply Naming Standards 2	208
	Apply a Suitable Level of Contract API Granularity	210
	Case Study Example	212
	Design Web Service Operations to Be Inherently Extensible2	212
	Case Study Example	213
	Consider Using Modular WSDL Documents	214
	Case Study Example	214
	Use Namespaces Carefully	215
	Case Study Example	215
	Use the SOAP Document and Literal Attribute Values	216
	Case Study Example	217

9.1	Service Model Design Considerations	221
	Entity Service Design	.221
	Utility Service Design	222
	Microservice Design	223
	Task Service Design	225
	Case Study Example	226

9.2	REST Service Design Guidelines	231
	Uniform Contract Design Considerations	231
	Designing and Standardizing Methods	231
	Designing and Standardizing HTTP Headers	233
	Designing and Standardizing HTTP Response Codes 2	235
	Customizing Response Codes	240
	Designing Media Types	242
	Designing Schemas for Media Types	244
	Complex Method Design	246
	Stateless Complex Methods	249
	Fetch Method	249
	Store Method	250
	Delta Method	252
	Async Method	254
	Stateful Complex Methods 2	
	Trans Method	
	PubSub Method	
	Case Study Example	259

10.1 Versioning Basics
Versioning Web Services
Versioning REST Services
Fine and Coarse-Grained Constraints
10.2 Versioning and Compatibility
Backwards Compatibility
Backwards Compatibility in Web Services
Backwards Compatibility in REST Services
Forwards Compatibility
Compatible Changes
Incompatible Changes
10.3 REST Service Compatibility Considerations276
10.4 Version Identifiers

### Contents

10.5 Versioning Strategies	282
The Strict Strategy (New Change, New Contract)	282
Pros and Cons	. 283
The Flexible Strategy (Backwards Compatibility)	283
Pros and Cons	. 284
The Loose Strategy (Backwards and Forwards Compatibility) .	284
Pros and Cons	. 284
Strategy Summary	285
10.6 REST Service Versioning Considerations	286

## **PART III: APPENDICES**

<b>APPENDIX A: Service-Orientation Principles Reference289</b>
APPENDIX B: REST Constraints Reference
APPENDIX C: SOA Design Patterns Reference
What's a Design Pattern?
What's a Design Pattern Language?
Pattern Profiles
APPENDIX D: The Annotated SOA Manifesto
The SOA Manifesto
The SOA Manifesto Explored
Preamble
Priorities
Guiding Principles
About the Author
Index

## xvii

This page intentionally left blank

# Acknowledgments

This Second Edition is comprised of content from a variety of sources, including new content that reflects industry developments and revised content from other series titles. Thank you to all who helped shape what this book is comprised of, and special thanks to the following individuals who contributed new insights and new design patterns:

In alphabetical order:

- Paulo Merson
- Roger Stoffers

# **Reader Services**

Register your copy of *Service-Oriented Architecture: Analysis and Design for Services and Microservices* at informit.com for convenient access to downloads, updates, and corrections as they become available. To start the registration process, go to informit.com/ register and log in or create an account.\* Enter the product ISBN, 9780133858587, and click Submit. Once the process is complete, you will find any available bonus content under "Registered Products."

\*Be sure to check the box that you would like to hear from us in order to receive exclusive discounts on future editions of this product.

# Part I



# Fundamentals

Chapter 3: Understanding Service-Orientation Chapter 4: Understanding SOA Chapter 5: Understanding Layers with Services and Microservices This page intentionally left blank



# Chapter 3

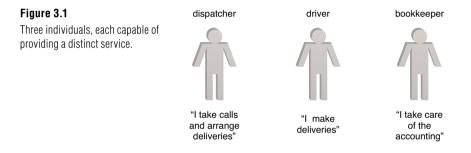
# **Understanding Service-Orientation**

- 3.1 Introduction to Service-Orientation
- 3.2 Problems Solved by Service-Orientation
- 3.3 Effects of Service-Orientation on the Enterprise
- 3.4 Goals and Benefits of Service-Oriented Computing
- 3.5 Four Pillars of Service-Orientation

This chapter is dedicated to describing the service-orientation design paradigm, its principles, and how it compares to other design approaches.

## 3.1 Introduction to Service-Orientation

In the everyday world around us services are and have been commonplace for as long as civilized history has existed. Any person carrying out a distinct task in support of others is providing a service. Any group of individuals collectively performing a task in support of a larger task is also demonstrating the delivery of a service (Figure 3.1).



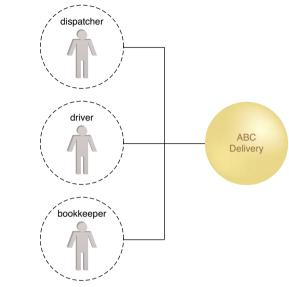
Similarly, an organization that carries out tasks associated with its purpose or business is also providing a service. As long as the task or function being provided is well defined and can be relatively isolated from other associated tasks, it can be distinctly classified as a service (Figure 3.2).

Certain baseline requirements exist to enable a group of individual service providers to collaborate in order to collectively provide a larger service. Figure 3.2, for example, displays a group of employees who each provide a service for ABC Delivery. Even though each individual contributes a distinct service, for the company to function effectively, its staff also needs to have fundamental, common characteristics, such as availability, reliability, and the ability to communicate using the same language. With all of these things in place, these individuals can be composed into a productive working team. Establishing these types of baseline requirements within and across business automation solutions is a key goal of service-orientation.

### 3.1 Introduction to Service-Orientation

### Figure 3.2

A company that employs these three people can compose their capabilities to carry out its business.



### **Services in Business Automation**

From a general perspective, a *service* is a software program that makes its functionality available via a published API that is part of a *service contract*. Figure 3.3 shows the symbol used to depict a service (without providing any detail regarding its service contract).

Different implementation technologies can be used to program and build services. The two common implementation mediums covered in this book are SOAP-based Web services (or just Web services) and RESTful services (or just REST services). Figure 3.4 shows the standard symbols used to represent service contracts in this book.

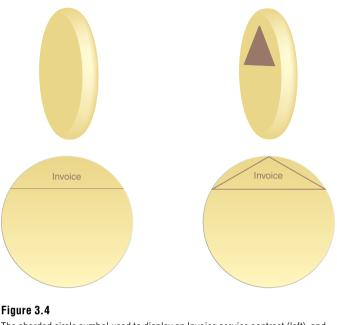


Figure 3.3 The symbol used to represent an abstract service.

### NOTE

A Web service contract is generally comprised of a WSDL definition and one or more XML Schema definitions. Services implemented as REST services are accessed via a uniform contract, such as the one provided by HTTP and Web media types. Chapters 8 and 9 provide examples of Web service and REST service contracts.

A service contract can be further comprised of human-readable documents, such as a Service Level Agreement (SLA) that describes additional quality-of-service guarantees, behaviors, and limitations. Several SLA-related requirements can also be expressed in machine-readable formats.





## Services Are Collections of Capabilities

When discussing services, it is important to remember that a single service can offer an API that provides a collection of capabilities. They are grouped together because they relate to a functional context established by the service. The functional context of the service illustrated in Figure 3.5, for example, is that of "shipment." This particular service provides a set of capabilities associated with the processing of shipments.



A service is therefore essentially a container of related capabilities. It is comprised of a body of logic designed to carry out these capabilities and a service contract that expresses which of its capabilities are made available for public invocation. When we make reference to service capabilities in this book, we are specifically focused on those that are defined as part of the service contract API.

A *service consumer* is the runtime role assumed by a software program when it accesses and invokes a service—or, more specifically, when it sends a message to a service capability expressed in the service contract. Upon receiving the request, the service begins executing logic encompassed by the invoked capability and it may or may not return a corresponding response message to the service consumer. A service consumer can be any software program capable of invoking a service via its API. A service itself may act as the consumer of another service.

### AGNOSTIC VS. NON-AGNOSTIC LOGIC

The term "agnostic" originated from Greek and means "without knowledge." Therefore, logic that is sufficiently generic so that it is not specific to (has no knowledge of) a particular parent task is classified as agnostic logic. Because knowledge that is specific to a single-purpose task is intentionally omitted, agnostic logic is considered multipurpose. Conversely, logic that is specific to (contains knowledge of) a single-purpose task is labeled as non-agnostic logic.

Another way of conceptualizing agnostic and non-agnostic logic is to focus on the extent to which the logic can be repurposed. Due to the multipurpose nature of agnostic logic, it is expected to become reusable across different contexts so that the logic, as a single software program (or service), can be used to help automate multiple business processes. Non-agnostic logic is not subject to these types of expectations. It is deliberately designed as a single-purpose software program (or service) and therefore has different characteristics and requirements. Non-agnostic logic can still be reusable, but only within the scope of its parent business process, which preserves its context as being specific to a greater, single-purpose task.

## Service-Orientation as a Design Paradigm

A design paradigm is an approach to designing solution logic. When building distributed solution logic, design approaches revolve around a software engineering theory known as the "separation of concerns." In a nutshell, this theory states that a larger problem is more effectively solved when decomposed into a set of smaller problems or *concerns*. This gives us the option of partitioning solution logic into capabilities, each designed to solve an individual concern. Related capabilities can be grouped into units of solution logic.

Different design paradigms exist for distributed solution logic. What distinguishes service-orientation is the manner in which it carries out the separation of concerns and how it shapes the individual units of solution logic with specific characteristics and in support of a specific target state.

Fundamentally, service-orientation shapes suitable units of solution logic as enterprise resources that can be designed to solve immediate concerns while still remaining agnostic to the greater problem. This provides the constant opportunity to reutilize the capabilities within those units to solve other problems as well.

Applying service-orientation to a meaningful extent results in solution logic that can be safely classified as "service-oriented" and units that qualify as "services." (Chapter 5 explores in detail how the separation of concerns is carried out with service-orientation.)

Services, as part of service-oriented solutions, exist as physically independent software programs with distinct design characteristics. Each service is assigned its own distinct functional context and is comprised of a set of capabilities related to this context. A *service composition* is a coordinated aggregate of services. As explained later in the *Effects of Service-Orientation on the Enterprise* section, a composition of services (Figure 3.6) is comparable to a traditional application in that its functional scope is usually associated with the automation of a parent business process.

### Figure 3.6

This symbol, comprised of three connected spheres, represents a service composition. Other, more detailed representations are based on the use of chorded circle symbols that illustrate which service capabilities are actually being composed.



### 3.1 Introduction to Service-Orientation

A *service inventory* is an independently standardized and governed collection of complementary services within a boundary that represents an enterprise or a meaningful segment of an enterprise. Figure 3.7 establishes the symbol used to represent a service inventory in this book.

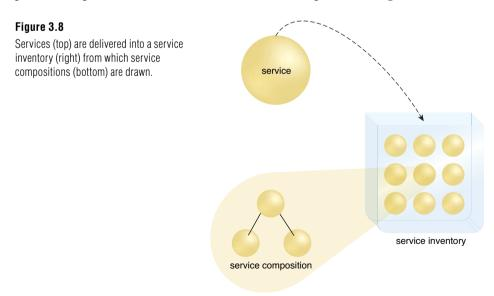
### Figure 3.7

The service inventory symbol is comprised of spheres within a container.



An IT enterprise can contain or may even be comprised of a single service inventory. Alternatively, an enterprise environment can contain multiple service inventories. When an organization has multiple service inventories, this term is further qualified as *domain service inventory*.

The application of service-orientation throughout a service inventory is of paramount importance to establish a high degree of native interservice interoperability. This supports the repeated creation of effective service compositions (Figure 3.8).



Here's a brief recap of the elements of service-orientation that have been covered so far:

- *Service-oriented solution logic* is implemented as *services* and *service compositions* designed in accordance with *service-orientation*.
- A *service composition* is comprised of *services* that have been assembled to provide the functionality required to automate a specific business task or process.
- Because *service-orientation* shapes many *services* as enterprise resources, one *service* may be invoked by multiple consumer programs, each of which can involve that same *service* in a different *service composition*.
- A collection of standardized *services* can form the basis of a *service inventory* that can be independently governed within its own physical deployment environment.
- Multiple business processes can be automated by the creation of *service compositions* that draw from a pool of existing agnostic *services* that reside within a *service inventory*.

As explored in Chapter 4, service-oriented architecture is a form of technology architecture optimized in support of services, service compositions, and service inventories.

### Service-Orientation Design Principles

The preceding sections have described the service-orientation paradigm at a very high level. But how exactly is this paradigm applied? It is primarily applied at the service level (Figure 3.9) via the application of the following eight design principles:

• **Standardized Service Contract (291)** – *Services within the same service inventory are in compliance with the same contract design standards.* 

Services express their purpose and capabilities via a service contract. This is perhaps the most fundamental principle in that it essentially dictates the need for service-oriented solution logic to be partitioned and distributed in a standardized manner. It also places a great deal of emphasis on the design of service contracts to ensure that the manner in which services express functionality and define data types is kept in relative alignment.

• **Service Loose Coupling (293)** – *Service contracts impose low consumer coupling requirements and are themselves decoupled from their surrounding environment.* 

Coupling refers to a measure of dependency between two things. This principle establishes a specific type of relationship within and outside of service

### 3.1 Introduction to Service-Orientation

boundaries, with a constant emphasis on reducing ("loosening") dependencies between a service contract, its implementation, and service consumers. Service Loose Coupling (293) promotes the independent design and evolution of service logic while still guaranteeing baseline interoperability.

• **ServiceA bstraction(294)** – *Service contracts only contain essential information and information about services is limited to what is published in service contracts.* 

Abstraction ties into many aspects of service-orientation. On a fundamental level, this principle emphasizes the need to hide as much of the underlying details of a service as possible. Doing so directly enables the previously described loosely coupled relationship. Service Abstraction (294) also plays a significant role in the positioning and design of service compositions.

• **Service Reusability (295)** – *Services contain and express agnostic logic and can be positioned as reusable enterprise resources.* 

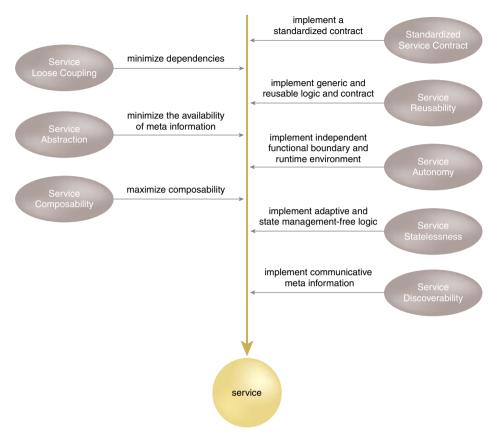
Whenever we build a service, we look for ways to make its underlying capabilities useful for more than just one purpose. Reuse is greatly emphasized with service-orientation—so much so, that it becomes a core part of the design process and it also forms the basis for key service models (as explained in Chapter 5).

• **Service Autonomy (297)** – *Services exercise a high level of control over their underlying runtime execution environment.* 

For services to carry out their capabilities consistently and reliably, their underlying solution logic needs to have a significant degree of control over its environment and resources. Service Autonomy (297) supports the extent to which other design principles can be effectively realized in real-world production environments.

• Service Statelessness (298) – Services minimize resource consumption by deferring the management of state information when necessary.

The management of excessive state information can compromise the availability of a service as well as the predictability of its behavior. Services are therefore ideally designed to remain stateful only when required. Like Service Autonomy (297), this is another principle that focuses less on the contract and more on the design of the underlying logic.



#### Figure 3.9

How service-orientation design principles collectively shape service design.

• **Service Discoverability (300)** – *Services are supplemented with communicative metadata by which they can be effectively discovered and interpreted.* 

For services to be positioned as IT assets with repeatable ROI, they need to be easily identified and understood when opportunities for reuse present themselves. The service design therefore needs to take the "communications quality" of service contracts and capabilities into account, regardless of whether a discovery mechanism such as a service registry is an immediate part of the environment.

### 3.2 Problems Solved by Service-Orientation

• **Service Composability (302)** – *Services are effective composition participants, regardless of the size and complexity of the composition.* 

As the sophistication of service-oriented solutions grows, so does the complexity of underlying service composition configurations. The ability to effectively compose services is a critical requirement for achieving some of the fundamental goals of service-oriented computing. Complex service compositions place demands on service design. Services are expected to be capable of participating as effective composition members, regardless of whether they need to be immediately enlisted in a composition.

## SOA PATTERNS

Service-orientation principles are closely related to SOA patterns. Note how each pattern profile table in Appendix C contains a field dedicated to showing related design principles.

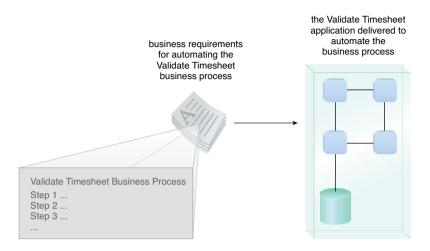
## 3.2 Problems Solved by Service-Orientation

To best appreciate why service-orientation emerged and how it is intended to improve the design of automation systems, we need to compare before and after perspectives. By studying some of the common issues that have historically plagued IT we can begin to understand the solutions proposed by this design paradigm.

## **Silo-based Application Architecture**

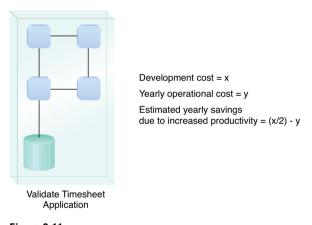
In the world of business, delivering solutions capable of automating the execution of business tasks makes a great deal of sense. Over the course of IT's history, the majority of such solutions have been created with a common approach of identifying the business tasks to be automated, defining their business requirements, and then building the corresponding solution logic (Figure 3.10).

This has been an accepted and proven approach to achieving tangible business benefits through the use of technology and has been successful at providing a relatively predictable return on investment (Figure 3.11).



#### Figure 3.10

A ratio of one application for each new set of automation requirements has been common.





The ability to gain any further value from these applications is usually inhibited because their capabilities are tied to specific business requirements and processes (some of which will even have a limited lifespan). When new requirements and processes come our way we are forced to either make significant changes to what we already have or build a new application altogether.

### 3.2 Problems Solved by Service-Orientation

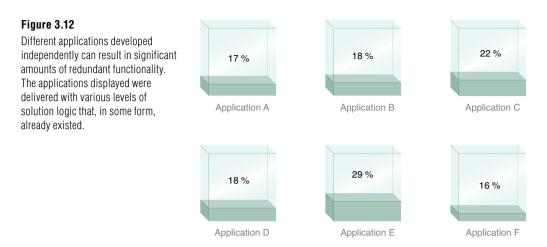
In the latter case, although repeatedly building "disposable applications" is not the perfect approach, it has proven itself as a legitimate means of automating business. Let's explore some of the lessons learned by first focusing on the positive.

- Solutions can be built efficiently because they only need to be concerned with the fulfillment of a narrow set of requirements associated with a limited set of business processes.
- The business analysis effort involved with defining the process to be automated is straightforward. Analysts are focused only on one process at a time and therefore only concern themselves with the business entities and domains associated with that one process.
- Solution designs are tactically focused. Although complex and sophisticated automation solutions are sometimes required, the sole purpose of each is to automate just one or a specific set of business processes. This predefined functional scope simplifies the overall solution design as well as the underlying application architecture.
- The project delivery lifecycle for each solution is streamlined and relatively predictable. Although IT projects are notorious for being complex endeavors, riddled with unforeseen challenges, when the delivery scope is well-defined (and doesn't change), the process and execution of the delivery phases have a good chance of being carried out as expected.
- Building new systems from the ground up allows organizations to take advantage of the latest technology advancements. The IT marketplace progresses every year to the extent that we fully expect technology we use to build solution logic today to be different and better tomorrow. As a result, organizations that repeatedly build disposable applications can leverage the latest technology innovations with each new project.

These and other common characteristics of traditional solution delivery provide a good indication as to why this approach has been so popular. Despite its acceptance, though, it has become evident that there is still much room for improvement.

## It Can Be Highly Wasteful

The creation of new solution logic in a given enterprise commonly results in a significant amount of redundant functionality (Figure 3.12). The effort and expense required to construct this logic is therefore also redundant.

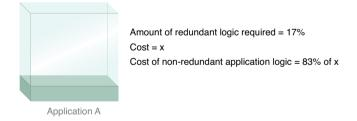


## It's Not as Efficient as It Appears

Because of the tactical focus on delivering solutions for specific process requirements, the scope of development projects is highly targeted. Therefore, there is the constant perception that business requirements will be fulfilled at the earliest possible time. However, by continually building and rebuilding logic that already exists elsewhere, the process is not as efficient as it could be if the creation of redundant logic could be avoided (Figure 3.13).

#### Figure 3.13

Application A was delivered for a specific set of business requirements. Because a subset of these business requirements had already been fulfilled elsewhere, Application A's delivery scope is larger than it has to be.

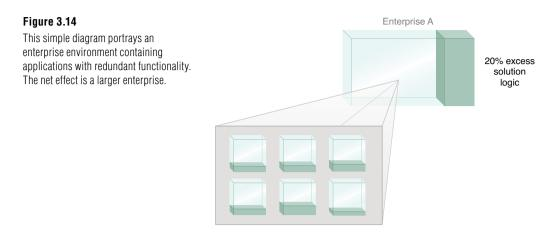


# It Bloats an Enterprise

Each new or extended application adds to the bulk of an IT environment's system inventory (Figure 3.14). The ever-expanding hosting, maintenance, and administration demands can inflate an IT department in budget, resources, and size to the extent that IT becomes a significant drain on the overall organization.


## 32

## 3.2 Problems Solved by Service-Orientation



# It Can Result in Complex Infrastructures and Convoluted Enterprise Architectures

Having to host numerous applications built from different generations of technologies and perhaps even different technology platforms often requires that each will impose unique architectural requirements. The disparity across these "siloed" applications can lead to a counter-federated environment (Figure 3.15), making it challenging to plan the evolution of an enterprise and scale its infrastructure in response to that evolution.

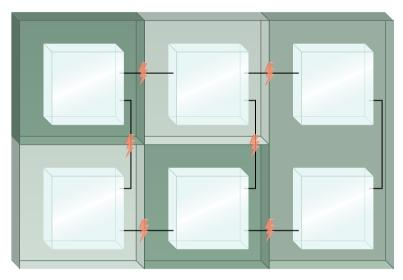


#### Figure 3.15

Different application environments within the same enterprise can introduce incompatible runtime platforms as indicated by the shaded zones.

# Integration Becomes a Constant Challenge

Applications built only with the automation of specific business processes in mind are generally not designed to accommodate other interoperability requirements. Making these types of applications share data at some later point results in a jungle of convoluted integration architectures held together mostly through point-to-point patchwork (Figure 3.16) or requiring the introduction of large middleware layers.



## Figure 3.16

A vendor-diverse enterprise can introduce a variety of integration challenges, as expressed by the little lightning bolts that highlight points of concern when trying to bridge proprietary environments.

# The Need for Service-Orientation

After repeated generations of traditional distributed solutions, the severity of the previously described problems has been amplified. This is why service-orientation was conceived. It very much represents an evolutionary state in the history of IT in that it combines successful design elements of past approaches with new design elements that leverage conceptual and technology innovation.

The consistent application of the eight design principles we listed earlier results in the widespread proliferation of the corresponding design characteristics:

- increased consistency in how functionality and data is represented
- reduced dependencies between units of solution logic

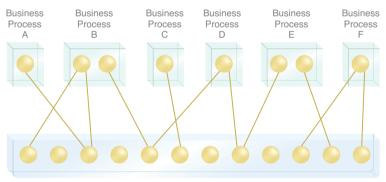
#### 3.2 Problems Solved by Service-Orientation

- reduced awareness of underlying solution logic design and implementation details
- increased opportunities to use a piece of solution logic for multiple purposes
- increased opportunities to combine units of solution logic into different configurations
- increased behavioral predictability
- increased availability and scalability
- increased awareness of available solution logic

When these characteristics exist as real parts of implemented services they establish a common synergy. As a result, the complexion of an enterprise changes as the following distinct qualities are consistently promoted.

## **Increased Amounts of Reusable Solution Logic**

Within a service-oriented solution, units of logic (services) encapsulate functionality not specific to any one application or business process (Figure 3.17). These services are therefore classified as reusable (and agnostic) IT assets.



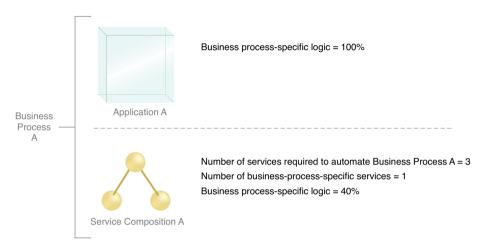
business process agnostic services

#### Figure 3.17

Business processes are automated by a series of business process–specific services (top layer) that share a pool of business process–agnostic services (bottom layer). These layers correspond to service models described in Chapter 5.

# **Reduced Amounts of Application-Specific Logic**

Increasing the amount of solution logic not specific to any one application or business process decreases the amount of required application-specific (or "non-agnostic") logic (Figure 3.18). This blurs the lines between standalone application environments by reducing the overall quantity of standalone applications. (See the *Service-Orientation and the Concept of "Application"* section later in this chapter.)



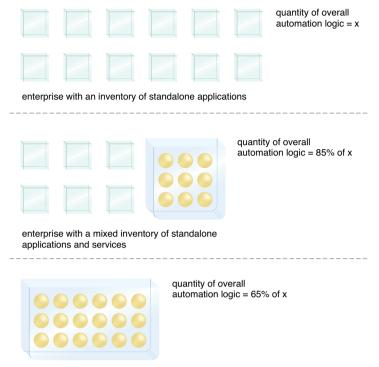
#### Figure 3.18

Business Process A can be automated by either Application A or Service Composition A. The delivery of Application A can result in a body of solution logic that is all specific to and tailored for the business process. Service Composition A would be designed to automate the process with a combination of reusable services and 40% of additional logic specific to the business process.

# **Reduced Volume of Logic Overall**

The overall quantity of solution logic is reduced because the same solution logic is shared and reused to automate multiple business processes, as shown in Figure 3.19.

#### 3.2 Problems Solved by Service-Orientation



enterprise with an inventory of services

#### Figure 3.19

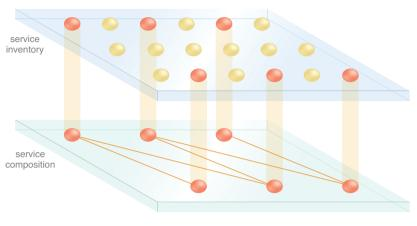
The quantity of solution logic shrinks as an enterprise transitions toward a standardized service inventory comprised of "normalized" services. (Service normalization is explained further at the end of Chapter 5.)

## **Inherent Interoperability**

Common design characteristics consistently implemented result in solution logic that is naturally aligned. When this carries over to the standardization of service contracts and their underlying data models, a base level of automatic interoperability is achieved across services, as illustrated in Figure 3.20. (See the *Service-Orientation and the Concept* of "Integration" section later in this chapter.)

### NOTE

See Chapter 4 in *SOA Principles of Service Design* for coverage of common challenges introduced by service-orientation.



#### Figure 3.20

Services from different parts of a service inventory can be combined into new compositions. If these services are designed to be intrinsically interoperable, the effort to assemble them into new composition configurations is significantly reduced.

# 3.3 Effects of Service-Orientation on the Enterprise

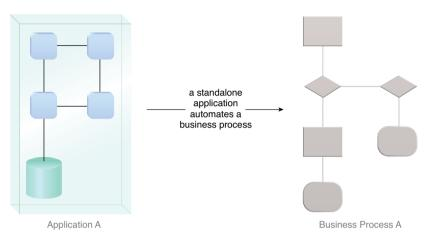
There are good reasons to have high expectations from the service-orientation paradigm. But, at the same time, there is much to learn and understand before it can be successfully applied. The following sections explore some of the more common examples.

# Service-Orientation and the Concept of "Application"

Having just stated that reuse is not an absolute requirement, it is important to acknowledge the fact that service-orientation does place an unprecedented emphasis on reuse. By establishing a service inventory with a high percentage of reusable and agnostic services, we are now positioning those services as the primary (or only) means by which the solution logic they represent can and should be accessed.

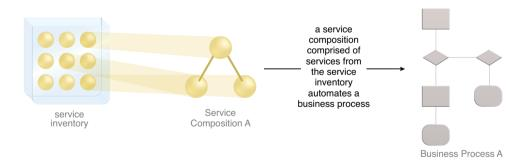
As a result, we make a very deliberate move away from the silos in which applications previously existed. Because we want to share reusable logic whenever possible, we automate existing, new, and augmented business processes through service composition. This results in a shift where more and more business requirements are fulfilled not by building or extending applications, but by simply composing existing services into new composition configurations.

When compositions become more common, the traditional concept of an application or a system or a solution actually begins to fade, along with the silos that contain them. Applications no longer consist of self-contained bodies of programming logic responsible for automating a specific set of tasks (Figure 3.21). What was an application is now just another composition of services, some of which likely participate in other compositions (Figure 3.22).



#### Figure 3.21

The traditional application, delivered to automate specific business process logic.



#### Figure 3.22

The service composition, intended to fulfill the role of the traditional application by leveraging agnostic and nonagnostic services from a service inventory. This essentially establishes a "composite application." The application therefore loses its individuality. One could argue that a service-oriented application actually does not exist because it is, in fact, just one of many service compositions. However, upon closer reflection, we can see that some of our services (based on the service models established in Chapter 5) are actually not business process agnostic. One service, for example, intentionally represents logic that is dedicated to the automation of just one business task, and therefore not necessarily reusable.

So, single-purpose services can still be associated with the notion of an application. However, within service-oriented computing, the meaning of this term can change to reflect the fact that a potentially large portion of the application logic is no longer exclusive to the application.

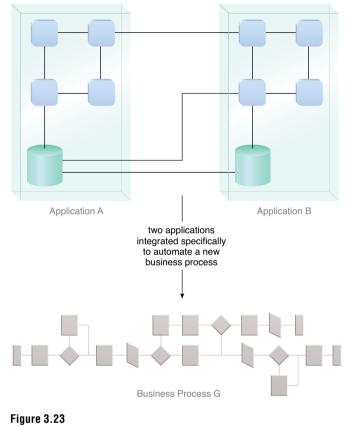
# Service-Orientation and the Concept of "Integration"

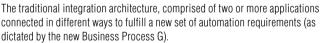
When we revisit the idea of a service inventory consisting of services that have, as per our service-orientation principles, been shaped into standardized and (for the most part) reusable units of solution logic, we can see that this will challenge the traditional perception of "integration."

In the past, integrating something implied connecting two or more applications or programs that may or may not have been compatible (Figure 3.23). Perhaps they were based on different technology platforms or maybe they were never designed to connect with anything outside of their own internal boundary. The increasing need to hook up disparate pieces of software to establish a reliable level of data exchange is what turned integration into an important, high profile part of the IT industry.

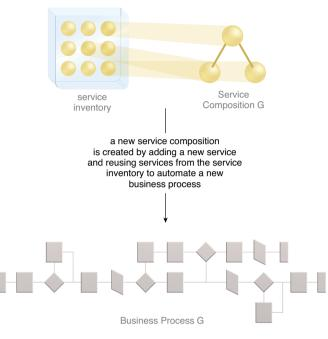
Services designed to be "intrinsically interoperable" are built with the full awareness that they will need to interact with a potentially large range of service consumers, most of which will be unknown at the time of their initial delivery. If a significant part of our enterprise solution logic is represented by an inventory of intrinsically interoperable services, it empowers us with the freedom to mix and match these services into infinite composition configurations to fulfill whatever automation requirements come our way.

#### 3.3 Effects of Service-Orientation on the Enterprise





As a result, the concept of integration begins to fade. Exchanging data between different units of solution logic becomes a natural and secondary design characteristic (Figure 3.24). Again, though, this is something that can only transpire when a substantial percentage of an organization's solution logic is represented by a quality service inventory. While working toward achieving this environment, there will likely be many requirements for traditional integration between existing legacy systems but also between legacy systems and these services.



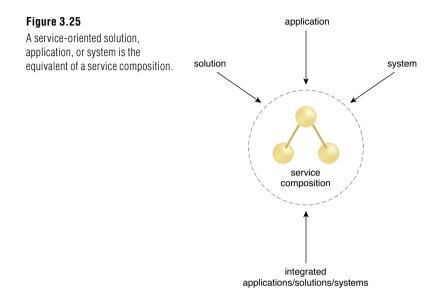
#### Figure 3.24

A new combination of services is composed together to fulfill the role of traditional integrated applications.

#### The Service Composition

Applications, integrated applications, solutions, systems—all of these terms and what they have traditionally represented can be directly associated with the service composition (Figure 3.25). As SOA transition initiatives continue to progress within an enterprise, it can be helpful to make a clear distinction between a traditional application (one which may reside alongside an SOA implementation or which may be actually encapsulated by a service) and the service compositions that eventually become more commonplace.

#### 3.4 Goals and Benefits of Service-Oriented Computing



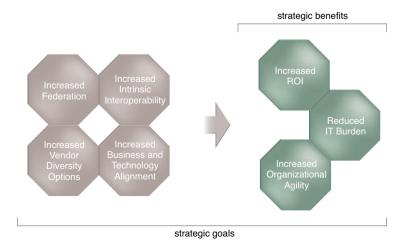
# 3.4 Goals and Benefits of Service-Oriented Computing

A set of strategic goals and benefits (Figure 3.26) collectively represents the target state we look to achieve when we consistently apply service-orientation to the design of software programs. It is highly beneficial to understand the significance of these goals and benefits because they provide us with constant, overarching context and justification for maintaining our commitment to carrying out service-orientation over the long term.

The upcoming sections describe each of these strategic goals and benefits.

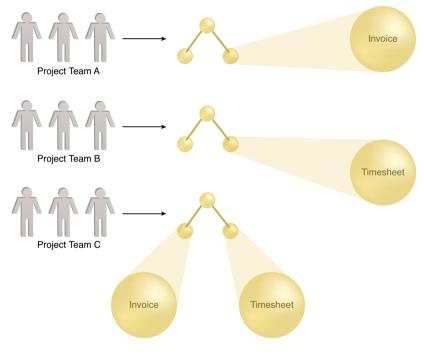
## Figure 3.26

The seven identified goals are interrelated and can be further categorized into two groups: strategic goals and resulting benefits. Increased organization agility, increased ROI, and reduced IT burden are concrete benefits resulting from the attainment of the remaining four goals.



## **Increased Intrinsic Interoperability**

Interoperability refers to the sharing of data. The more interoperable software programs are, the easier it is for them to exchange information. Software programs that are not interoperable need to be integrated. Therefore, integration can be seen as a process that enables interoperability. A goal of service-orientation is to establish native interoperability within services to reduce the need for integration (Figure 3.27). As previously explained in the *Effects of Service-Orientation on the Enterprise* section, integration as a concept begins to fade within service-oriented environments.



#### Figure 3.27

Services are designed to be intrinsically interoperable regardless of when and for which purpose they are delivered. In this example, the intrinsic interoperability of the Invoice and Timesheet services delivered by Project Teams A and B allow them to be combined into a new service composition by Project Team C.

Interoperability is specifically fostered through the consistent application of design principles and design standards. This establishes an environment wherein services produced by different projects at different times can be repeatedly assembled together into a variety of composition configurations to help automate a range of business tasks.

## 3.4 Goals and Benefits of Service-Oriented Computing

Intrinsic interoperability represents a fundamental goal of service-orientation that establishes a foundation for the realization of other strategic goals and benefits. Contract standardization, scalability, behavioral predictability, and reliability are just some of the design characteristics required to facilitate interoperability, all of which are addressed by the service-orientation principles documented in this book.

Each of the eight service-orientation principles supports or contributes to interoperability in some manner. The following are just a few examples:

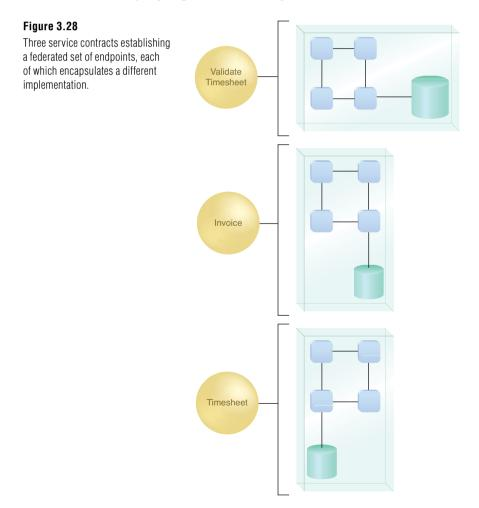
- *Standardized Service Contract* (291) Service contracts are standardized to guarantee a baseline measure of interoperability associated with the harmonization of data models.
- *Service Loose Coupling* (293) Reducing the degree of service coupling fosters interoperability by making individual services less dependent on others and therefore more open for invocation by different service consumers.
- *ServiceA bstraction*(294) Abstracting details about the service limits all interoperation to the service contract, increasing the long-term consistency of interoperability by allowing underlying service logic to evolve more independently.
- *Service Reusability* (295) Designing services for reuse implies a high-level of required interoperability between the service and numerous potential service consumers.
- *Service Autonomy* (297) By raising a service's individual autonomy its behavior becomes more consistently predictable, increasing its reuse potential and thereby its attainable level of interoperability.
- *Service Statelessness* (298) Through an emphasis on stateless design, the availability and scalability of services increase, allowing them to interoperate more frequently and reliably.
- *Service Discoverability* (300) Being discoverable simply allows services to be more easily located by those who want to potentially interoperate with them.
- *Service Composability* (302) Finally, for services to be effectively composable they must be interoperable. The success of fulfilling composability requirements is often tied directly to the extent to which services are standardized and cross-service data exchange is optimized.

A fundamental goal of applying service-orientation is for interoperability to become a natural by-product, ideally to the extent that a level of intrinsic interoperability is established as a common and expected service design characteristic.

# **Increased Federation**

A federated IT environment is one where resources and applications are united while maintaining their individual autonomy and self-governance. Service-orientation aims to increase a federated perspective of an enterprise to whatever extent it is applied. It accomplishes this through the widespread deployment of standardized and composable services, each of which encapsulates a segment of the enterprise and expresses it in a consistent manner.

In support of increasing federation, standardization becomes part of the extra up-front attention each service receives at design time. Ultimately this leads to an environment where enterprise-wide solution logic becomes naturally harmonized, regardless of the nature of its underlying implementation (Figure 3.28).



# 46

### 3.4 Goals and Benefits of Service-Oriented Computing

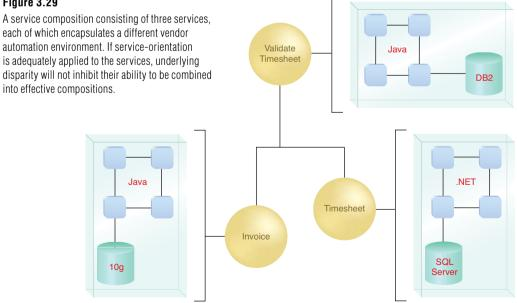
## Increased Vendor Diversification Options

Vendor diversification refers to the ability an organization has to pick and choose "bestof-breed" vendor products and technology innovations and use them together within one enterprise. Having a vendor-diverse environment is not necessarily beneficial for an organization; however, having the option to diversify when required is beneficial. To have and retain this option requires that its technology architecture not be tied or locked into any one specific vendor platform.

This represents an important state for an enterprise in that it provides the constant freedom for an organization to change, extend, and even replace solution implementations and technology resources without disrupting the overall, federated service architecture. This measure of governance autonomy is attractive because it prolongs the lifespan and increases the financial return of automation solutions.

By designing a service-oriented solution in alignment with but neutral to major vendor SOA platforms and by positioning service contracts as standardized endpoints throughout a federated enterprise, proprietary service implementation details can be abstracted to establish a consistent interservice communications framework. This provides organizations with constant options by allowing them to diversify their enterprise as needed (Figure 3.29).

#### Figure 3.29



Vendor diversification is further supported by taking advantage of the standards-based, vendor-neutral Web services framework. Because they impose no proprietary communication requirements, services further decrease dependency on vendor platforms. As with any other implementation medium, though, services need to be shaped and standardized through service-orientation to become a federated part of a greater service inventory.

# Increased Business and Technology Domain Alignment

The extent to which IT business requirements are fulfilled is often associated with the accuracy with which business logic is expressed and automated by solution logic. Although initial application implementations have traditionally been designed to meet initial requirements, there has historically been a challenge in keeping applications in alignment with business needs as the nature and direction of the business changes.

Service-orientation promotes abstraction on many levels. One of the most effective means by which functional abstraction is applied is the establishment of service layers that accurately encapsulate and represent business models. By doing so, common, pre-existing representations of business logic (business entities, business processes) can exist in implemented form as physical services.

This is accomplished by incorporating a structured analysis and modeling process that requires the hands-on involvement of business subject matter experts in the actual definition of the services (as explained in the *Service-Oriented Analysis (Service Modeling)* section in Chapter 4). The resulting service designs are capable of aligning automation technology with business intelligence on an unprecedented level (Figure 3.30).

Furthermore, the fact that services are designed to be intrinsically interoperable directly facilitates business change. As business processes are augmented in response to various factors (business climates, new policies, new priorities, etc.) services can be reconfigured into new compositions that reflect the changed business logic. This allows a service-oriented technology architecture to evolve in tandem with the business itself.

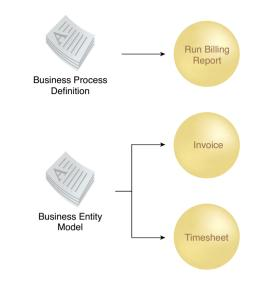
# **Increased ROI**

Measuring the return on investment (ROI) of automated solutions is a critical factor in determining just how cost effective a given application or system actually is. The greater the return, the more an organization benefits from the solution. However, the lower the return, the more the cost of automated solutions eats away at an organization's budgets and profits.

## 3.4 Goals and Benefits of Service-Oriented Computing

#### Figure 3.30

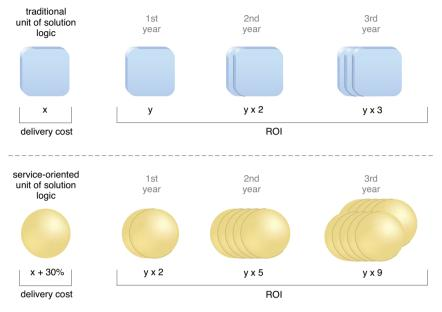
Services with business-centric functional contexts are carefully modeled to express and encapsulate corresponding business models and logic.



Because the nature of required application logic has increased in complexity and due to ever-growing, non-federated integration architectures that are difficult to maintain and evolve, the average IT department represents a significant amount of an organization's operational budget. For many organizations, the financial overhead required by IT is a primary concern because it often continues to rise without demonstrating any corresponding increase in business value.

Service-orientation advocates the creation of agnostic solution logic—logic that is agnostic to any one purpose and therefore useful for multiple purposes. This multipurpose or reusable logic fully leverages the intrinsically interoperable nature of services. Agnostic services have increased reuse potential that can be realized by allowing them to be repeatedly assembled into different compositions. Any one agnostic service can therefore find itself being repurposed numerous times to automate different business processes as part of different service-oriented solutions.

With this benefit in mind, additional up-front expense and effort is invested into every piece of solution logic to position it as an IT asset for the purpose of repeatable, long-term financial returns. As shown in Figure 3.31, the emphasis on increasing ROI typically goes beyond the returns traditionally sought as part of past reuse initiatives. This has much to do with the fact that service-orientation aims to establish reuse as a common, secondary characteristic within most services.



## Figure 3.31

An example of the types of formulas being used to calculate ROI for SOA projects. More is invested in the initial delivery with the goal of benefiting from increased subsequent reuse.

It is important to acknowledge that this goal is not simply tied to the benefits traditionally associated with software reuse. Proven commercial product design techniques are incorporated and blended with existing enterprise application delivery approaches to form the basis of a distinct set of service-oriented analysis and design processes (as covered in the chapters in Part II, *Service-Oriented Analysis and Design*).

# **Increased Organizational Agility**

Agility, on an organizational level, refers to efficiency with which an organization can respond to change. Increasing organizational agility is very attractive to corporations, especially those in the private sector. Being able to more quickly adapt to industry changes and outmaneuver competitors has tremendous strategic significance.

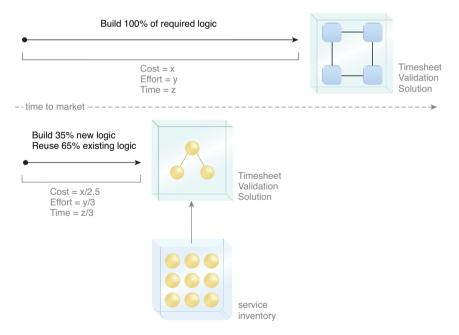
An IT department can sometimes be perceived as a bottleneck, hampering desired responsiveness by requiring too much time or resources to fulfill new or changing business requirements. This is one of the reasons agile development methods have gained popularity, as they provide a means of addressing immediate, tactical concerns more rapidly.

## 3.4 Goals and Benefits of Service-Oriented Computing

Service-orientation is very much geared toward establishing widespread organizational agility. When service-orientation is applied throughout an enterprise, it results in the creation of services that are highly standardized and reusable and therefore agnostic to parent business processes and specific application environments.

As a service inventory is comprised of more and more agnostic services, an increasing percentage of its overall solution logic belongs to no one application environment. Instead, because these services have been positioned as reusable IT assets, they can be repeatedly composed into different configurations. As a result, the time and effort required to automate new or changed business processes is correspondingly reduced because development projects can now be completed with significantly less custom development effort (Figure 3.32).

The net result of this fundamental shift in project delivery is heightened responsiveness and reduced time to market potential, all of which translates into increased organizational agility.



#### Figure 3.32

The delivery timeline is projected based on the percentage of "net new" solution logic that needs to be built. Though in this example only 35% of new logic is required, the timeline is reduced by around 50% because significant effort is still required to incorporate existing, reusable services from the inventory.

### NOTE

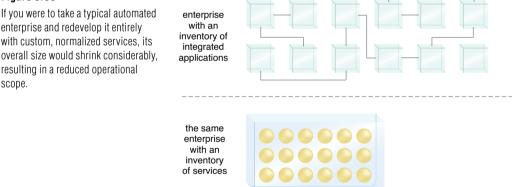
Organizational agility represents a target state that organizations work toward as they deliver services and populate service inventories. The organization benefits from increased responsiveness after a significant amount of services is in place. The processes required to model and design those services require more upfront cost and effort than building the corresponding quantity of solution logic using traditional project delivery approaches.

It is therefore important to acknowledge that service-orientation has a strategic focus that intends to establish a highly agile enterprise. This is different from agile development approaches that have more of a tactical focus.

## **Reduced IT Burden**

Consistently applying service-orientation results in an IT enterprise with reduced waste and redundancy, reduced size and operational cost (Figure 3.33), and reduced overhead associated with its governance and evolution. Such an enterprise can benefit an organization through dramatic increases in efficiency and cost-effectiveness.

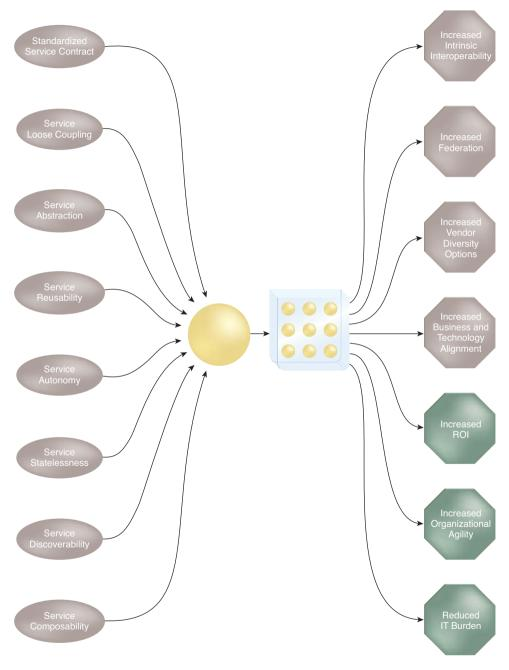
#### Figure 3.33



In essence, the attainment of the previously described goals can create a leaner, more agile IT department, one that is less of a burden on the organization and more of an enabling contributor to its strategic goals.

In summary, the consistent application of service-orientation design principles to individual services that eventually comprise a greater service inventory is the core requirement to achieving the goals and benefits of service-oriented computing (Figure 3.34).

#### 3.4 Goals and Benefits of Service-Oriented Computing



## Figure 3.34

The repeated application of service-orientation principles to services that are delivered as part of a collection leads to a target state based on the manifestation of the strategic goals associated with service-oriented computing.

# 3.5 Four Pillars of Service-Orientation

As previously explained, service-orientation provides us with a well-defined method for shaping software programs into units of service-oriented logic that we can legitimately refer to as services. Each such service that we deliver takes us a step closer to achieving the desired target state represented by the aforementioned strategic goals and benefits.

Proven practices, patterns, principles, and technologies exist in support of serviceorientation. However, because of the distinctly strategic nature of the target state that service-orientation aims to establish, there is a set of fundamental critical success factors that act as common prerequisites for its successful adoption. These critical success factors are referred to as *pillars* because they collectively establish a sound and healthy foundation upon which to build, deploy, and govern services.

The four pillars of service-orientation are

- Teamwork Cross-project teams and cooperation are required.
- *Education* Team members must communicate and cooperate based on common knowledge and understanding.
- Discipline Team members must apply their common knowledge consistently.
- *Balanced Scope* The extent to which the required levels of Teamwork, Education, and Discipline need to be realized is represented by a meaningful yet manageable scope.

The existence of these four pillars is considered essential to any SOA initiative. The absence of any one of these pillars to a significant extent introduces a major risk factor. If such an absence is identified in the early planning stages, it can warrant not proceeding with the project until it has been addressed—or the project's scope has been reduced.

# Teamwork

Whereas traditional silo-based applications require cooperation among members of individual project teams, the delivery of services and service-oriented solutions requires cooperation across multiple project teams. The scope of the required teamwork is noticeably larger and can introduce new dynamics, new project roles, and the need to forge and



maintain new relationships among individuals and departments. Those on the overall SOA team need to trust and rely on each other; otherwise the team will fail.

## Education

A key factor to realizing the reliability and trust required by SOA team members is to ensure that they use a common communications framework based on common vocabulary, definitions, concepts, methods, and a common understanding of the target state the team is collectively working to attain. To achieve this common understanding requires

common education, not just in general topics pertaining to service-orientation, SOA, and service technologies, but also in specific principles, patterns, and practices, as well as established standards, policies, and methodology specific to the organization.

Combining the pillars of teamwork and education establishes a foundation of knowledge and an understanding of how to use that knowledge among members of the SOA team. The resulting clarity eliminates many of the common risks that have traditionally plagued SOA projects.

## Discipline

A critical success factor for any SOA initiative is consistency in how knowledge and practices among a cooperative team are used and applied. To be successful as a whole, team members must therefore be disciplined in how they apply their knowledge and in how they carry out their respective roles. Required measures of discipline are com-

monly expressed in methodology, modeling, and design standards, as well as governance precepts. Even with the best intentions, an educated and cooperative team will fail without discipline.

## **Balanced Scope**

So far we've established that we need:

- cooperative teams that have...
- a common understanding and education pertaining to industry and enterprisespecific knowledge areas and that...
- we need to consistently cooperate as a team, apply our understanding, and follow a common methodology and standards in a disciplined manner.





In some IT enterprises, especially those with a long history of building silo-based applications, achieving these qualities can be challenging. Cultural, political, and various other forms of organizational issues can arise to make it difficult to attain the necessary organizational changes required by these three pillars. How then can they be realistically achieved? It all comes down to defining a balanced scope of adoption.

The scope of adoption needs to be meaningfully cross-silo, while also realistically manageable. This requires the definition of a balanced scope of adoption of service-orientation.

## NOTE

The concept of a balanced scope corresponds directly to the following guideline in the SOA Manifesto:

"The scope of SOA adoption can vary. Keep efforts manageable and within meaningful boundaries."

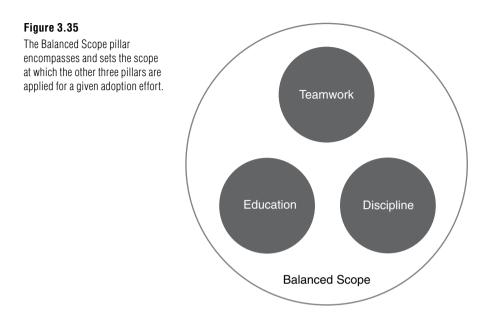
See Appendix D for the complete SOA Manifesto and the Annotated SOA Manifesto.

Once a balanced scope of adoption has been defined, this scope determines the extent to which the other three pillars need to be established. Conversely, the extent to which you can realize the other three pillars will influence how you determine the scope (Figure 3.35).

Common factors involved in determining a balanced scope include:

- Cultural obstacles
- Authority structures
- Geography
- Business domain alignment
- Available stakeholder support and funding
- Available IT resources

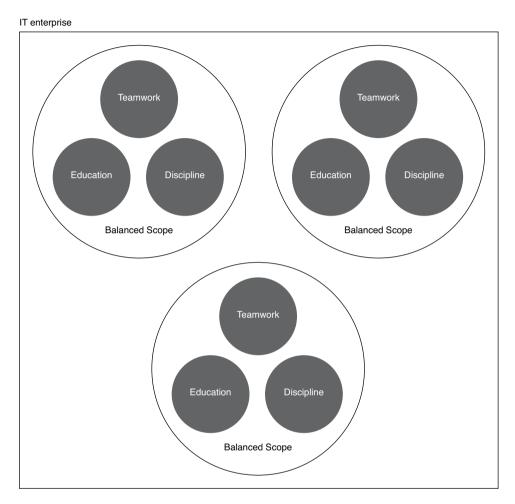
#### 3.5 Four Pillars of Service-Orientation



A single organization can choose one or more balanced adoption scopes (Figure 3.36). Having multiple scopes results in a domain-based approach to adoption. Each domain establishes a boundary for an inventory of services. Among domains, adoption of service-orientation and the delivery of services can occur independently. This does not result in application silos; it establishes meaningful service domains (also known as "continents of services") within the IT enterprise.

# **SOA PATTERNS**

The domain service inventory originated with the Domain Inventory [338] pattern, which is an alternative to the Enterprise Inventory [340] pattern.



## Figure 3.36

Multiple balanced scopes can exist within the same IT enterprise. Each represents a separate domain service inventory that is independently standardized, owned, and governed.

# Index

# Α

agents. See service agents agility (organizational), 50-52 agnostic business process category, 115 defined, 114 Agnostic Capability design pattern, 133, 322 agnostic capability stage (service layers), 119 Agnostic Context design pattern, 133, 323 agnostic context stage (service layers), 117-118 agnostic logic, 23 Annotated SOA Manifesto, 367-382 application services. See utility services applications, as service compositions, 38-43 architecture design patterns and, 70 service architecture, 70-76 service composition architecture, 70, 77-83 service inventory architecture, 70, 83-85 service-oriented enterprise architecture, 70, 85-86 Async complex method, 247, 254-256 Atomic Service Transaction design pattern, 198, 324 attribute values for SOAP messages, 216 automation systems, identifying, 99

# В

backwards compatibility, 267-270 flexible versioning strategy, 283-284 loose versioning strategy, 284 balanced scope (service-orientation pillar), 55-58,97 **BDSCP** (Big Data Science Certified Professional), 11 benefits of service-orientation, 43 Increased Business and Technology Domain Alignment, 48-49 Increased Federation, 46 Increased Intrinsic Interoperability, 44-45 Increased Organizational Agility, 50-52 Increased ROI, 48-50 Increased Vendor Diversification Options, 47-48 Reduced IT Burden, 52-53

**Big Data Science Certified Professional** (BDSCP), 11 blueprints. See service inventory blueprints books mapped to topics from first edition, 4-6 organization of, 6-8 bottom-up project delivery strategy, 91-92 business community, relationship with IT community, 86-90 business-driven (SOA characteristic), 61-63 business models, technology alignment with, 48-49 business processes decomposition, 115-124, 142, 164 filtering actions, 144, 165 identifying non-agnostic logic, 149, 169 identifying resources, 170-171 business requirements in service-oriented analysis, 99

# С

Cache constraint, 186 profile, 310 Canonical Expression design pattern, 209, 325 Canonical Schema design pattern, 194, 222, 326 Canonical Versioning design pattern, 281, 327 Capability Composition design pattern, 83, 134, 328 capability granularity, 210 Capability Recomposition design pattern, 83, 134, 329 case studies Midwest University Association (MUA) analyzing processing requirements, 177-178 applying service-orientation, 174 associating service capability candidates with resources, 173-174 background, 15 business process decomposition, 164 complex methods, 259-262 defining entity service candidates, 167-169 defining microservice candidates, 181 defining utility service candidates, 179-180

#### Index

design considerations for REST service contracts, 226-230 filtering actions, 165 identifying non-agnostic logic, 169-170 identifying resources, 171-172 identifying service composition candidates, 175-176 REST service modeling, 162-163 revising service composition candidates, 182 Transit Line Systems, Inc. (TLS) analyzing processing requirements, 152 background, 14-15 business process decomposition, 142-144 defining entity service candidates, 146-149 defining microservice candidates, 155 defining utility service candidates, 154 design considerations for Web services, 198-208 filtering actions, 145 identifying non-agnostic logic, 149-150 identifying service composition candidates, 151 modular WSDL documents, 214 namespaces, 215-216 revising service composition candidates, 156 SOAP attribute values, 217 Web service extensibility, 213 Web service granularity, 212 Web service modeling, 141 CCP (Cloud Certified Professional), 10 Client-Server constraint, profile, 307 Cloud Certified Professional (CCP), 10 cloud computing, resources for information, 60 Cloud Computing: Concepts, Technology & Architecture, 60 **Cloud Computing Design Patterns, 60** coarse-grained granularity, 211 versioning and, 266-267 Code-on-Demand constraint, profile, 315 compatibility. See also versioning REST services considerations, 276-279 versioning and, 267 backwards compatibility, 267-270 compatible changes, 273-275 forwards compatibility, 271-273 incompatible changes, 275-276

compatibility guarantee, 280

compatible changes, 273-275 Compensating Service Transaction design pattern, 198.330 complex methods case study, 259-262 designing, 246-249 stateful methods, 256-258 stateless methods, 249-256 composition. See service composition composition architecture. See service composition architecture Composition Autonomy design pattern, 224, 331 composition-centricity, 68-69, 124 composition controllers, 78, 123 composition members, 78 Concurrent Contracts design pattern, 193, 195, 212, 221, 223, 332 constraint granularity, 210 versioning and, 266-267 constraints (REST). See also design constraints Cache, 186, 310 Client-Server, 307 Code-on-Demand, 315 Layered System, 187,313-314 profile table format, 306 Stateless, 186, 249, 256-257, 308-309 Uniform Contract, 183, 187, 311-312 uniform contract modeling and, 186-187 Containerization design pattern, 333 Content Negotiation design pattern, 244-245, 334 Contemporary SOA. See SOA Contract Denormalization design pattern, 212, 335 contracts. See service contracts Cross-Domain Utility Layer design pattern, 195, 336

## D

data granularity, 210 decomposition of business processes, 142, 164 decomposition stage (service layers), 115-124 Decoupled Contract design pattern, 193, 337 delivery strategies for SOA projects, 91-92 Delta complex method, 247, 252-254 dependencies, versioning and, 264 deployment stage (SOA projects), 105 design considerations for REST service contracts by service model, 221-225 case study, 226-230 guidelines for, 231-258 for uniform contracts, 231 HTTP complex method design, 246-249 HTTP header design, 233-235 HTTP method design, 231-233 HTTP response code customization, 240-241 HTTP response code design, 235-236, 239-240 media types, 242-244 schema design, 244-245 stateful complex methods, 256-258 stateless complex methods, 249-256 for Web service contracts by service model, 193-198 case study, 198-208 guidelines for, 208-216 design constraints, conventions for profiles, 8-9 design paradigms, 24-25 design pattern languages. See pattern languages design patterns advantages of, 318-319 Agnostic Capability, 133, 322 Agnostic Context, 133, 323 architecture and, 70 Atomic Service Transaction, 198, 324 Canonical Expression, 209, 325 Canonical Schema, 194, 222, 326 Canonical Versioning, 281, 327 Capability Composition, 83, 134, 328 Capability Recomposition, 83, 134, 329 Compensating Service Transaction, 198, 330 Composition Autonomy, 224, 331 Concurrent Contracts, 193, 195, 212, 221, 223, 332 Containerization, 333 Content Negotiation, 244, 245, 334 Contract Denormalization, 212, 335 Cross-Domain Utility Layer, 195, 336 Decoupled Contract, 193, 337 defined, 318-319 Domain Inventory, 57, 83, 97, 187, 195, 338 Dual Protocols, 155, 193, 195, 212, 221, 223, 339

Enterprise Inventory, 57, 83, 187, 340 Entity Abstraction, 133, 341 Entity Linking, 222, 342 Event-Driven Messaging, 258, 343 Functional Decomposition, 133, 344 Idempotent Capability, 252, 345 Inventory Endpoint, 86, 346 Legacy Wrapper, 195, 223, 347 Logic Centralization, 135, 166, 348 Microservice Deployment, 349 Micro Task Abstraction, 134, 350 Non-Agnostic Context, 133, 351 Partial State Deferral, 198, 352 Process Abstraction, 134, 353 profiles, conventions for, 8-9 profile table format, 321 Redundant Implementation, 224, 354 Reusable Contract, 233, 355 Schema Centralization, 194, 222, 277, 356 Service Agent, 76, 357 Service Data Replication, 224, 358 Service Encapsulation, 67, 133, 359 Service Façade, 193, 195, 221, 223, 360 Service Normalization, 135, 166, 361 State Messaging, 198, 362 State Repository, 198, 363 usage in book, 3-4 Utility Abstraction, 133, 364 Validation Abstraction, 214, 245, 365 Version Identification, 279, 366 design principles, 60-61 list of. 26, 29 profiles, conventions for, 8-9 profile table format, 290 Service Abstraction, 27, 73, 80, 150, 223, 248 interoperability, 45 profile, 294 Service Autonomy, 27, 73, 150, 174, 194 interoperability, 45 profile, 297 Service Composability, 29, 68, 103, 127, 213 interoperability, 45 profile, 302-303 Service Discoverability, 28, 106 interoperability, 45 profile, 300-301

#### Index

Service Loose Coupling, 26, 150, 223 interoperability, 45 profile, 293 Service Reusability, 27, 194, 195, 213 interoperability, 45 profile, 295-296 Service Statelessness, 27, 73, 198 interoperability, 45 profile, 298-299 Standardized Service Contract, 26, 103, 223-224 interoperability, 45 profile, 291-292 design priorities, 69 discipline (service-orientation pillar), 55 discovery stage (SOA projects), 106 document attribute value for SOAP messages, 216 Domain Inventory design pattern, 57, 83, 97, 187, 195, 338 domain service inventory, 25 Dual Protocols design pattern, 155, 193, 195, 212, 221, 223, 339

# Е

education (service-orientation pillar), 55 enterprise-centric (SOA characteristic), 66-67 Enterprise Inventory design pattern, 57, 83, 187, 340 enterprise resources, 66 entities, resources versus, 189 Entity Abstraction design pattern, 133, 341 entity abstraction stage (service layers), 121 Entity Linking design pattern, 222, 342 entity service candidates associating with resources, 172 defining, 146, 166 entity services defined, 113 design considerations for REST service contracts, 221-222 for Web services, 193-194 errata, 9, 11 Event-Driven Messaging design pattern, 258, 343 extensibility of Web services, 212-213

# F

federation, Increased Federation goal/benefit, 46 Fetch complex method, 247, 249-250 figures, symbol legend, 9 fine-grained granularity, 211 versioning and, 266-267 flexible versioning strategy, 283-285 forwards compatibility, 271-273 loose versioning strategy, 284 functional decomposition, 116 Functional Decomposition design pattern, 133, 344 functional decomposition stage (service layers), 115

# G

goals of service-orientation, 43
Increased Business and Technology Domain Alignment, 48-49
Increased Federation, 46
Increased Intrinsic Interoperability, 44-45
Increased Organizational Agility, 50-52
Increased ROI, 48-50
Increased Vendor Diversification Options, 47-48
Reduced IT Burden, 52-53
granularity
constraint granularity, versioning and, 266-267
REST service modeling, 188
of Web services, 210-212

# Н

HTML, compatible changes, 278-279 HTTP headers, design and standardization, 233-235 HTTP media types designing, 242-244 schema design, 244-245 HTTP methods complex method design, 246-249 complex methods case study, 259-262 design and standardization, 231-233 stateful complex methods, 256-258 stateless complex methods, 249-256 HTTP response codes customization, 240-241 design and standardization, 235-236, 239-240

### 388

#### 

Idempotent Capability design pattern, 252, 345 incompatible changes, 275-276 Increased Intrinsic Interoperability, 44-45 integration in service-orientation, 40-42 interoperability, 37-38, 44-45 inventory architecture. *See* service inventory architecture Inventory Endpoint design pattern, 86, 346 IT community, relationship with business community, 86-90

#### L

Layered System constraint, 187 profile, 313-314 Legacy Wrapper design pattern, 195, 223, 347 literal attribute value for SOAP messages, 216 logic centralization, 134 Logic Centralization design pattern, 135, 166, 348 loose versioning strategy, 284-285

## Μ

maintenance stage (SOA projects), 105 media types designing, 242-244 schema design, 244-245 uniform contract media types, compatibility, 277-279 messages (SOAP), attribute values, 216 methodology for SOA projects, 91-92 methods (HTTP) complex method design, 246-249 complex methods case study, 259-262 design and standardization, 231-233 stateful complex methods, 256-258 stateless complex methods, 249-256 microservice candidates, defining, 154, 180 microservice candidate stage (service layers), 123 Microservice Deployment design pattern, 349 microservices defined. 113 design considerations for REST service contracts, 223-224 for Web services, 196 service capability composition and, 130-131

Micro Task Abstraction design pattern, 134, 350 micro task abstraction stage (service layers), 123 Midwest University Association case study. *See* case studies, Midwest University Association (MUA) modular WSDL documents, 214 monitoring stage (SOA projects), 105-106

#### Ν

namespaces for WSDL documents, 215 naming standards for Web services, 208-209 Next Generation SOA: A Concise Introduction to Service Technology & Service-Orientation, 3 non-agnostic business process category, 115 defined, 114 Non-Agnostic Context design pattern, 133, 351 non-agnostic context stage (service layers), 122 non-agnostic logic, 23 identifying, 149, 169 notification service website, 11

## Ο

open-ended pattern languages, 320 orchestrated task services, 114 organizational agility, Increased Organizational Agility goal/benefit, 50-52 organizational roles, SOA project stages and, 107-109

#### Ρ

Partial State Deferral design pattern, 198, 352 pattern languages, 320 patterns. See design patterns pillars of service-orientation, 54 balanced scope, 55-58, 97 discipline, 55 education, 55 teamwork, 54 Prentice Hall Service Technology Series from Thomas Erl, 2, 4, 6, 290, 306, 321 primitive methods, 247 principles. See design principles Process Abstraction design pattern, 134, 353 process abstraction stage (service layers), 123-124 profiles, conventions for, 8-9

#### Index

profile tables. *See* design patterns; design principles; REST constraints projects. *See* SOA projects PubSub complex method, 257-258

#### R

recomposition. See service composition Reduced IT Burden, 52-53 Redundant Implementation design pattern, 224,354 resources associating service capability candidates with, 172 entities versus, 189 identifying, 170-171 for information, 9 revising definitions, 182-183 response codes (HTTP) customization, 240-241 design and standardization, 235-236, 239-240 REST constraints Cache, 186, 310 Client-Server, 307 Code-on-Demand, 315 Layered System, 187, 313-314 profile table format, 306 Stateless, 186, 249, 256-257, 308-309 Uniform Contract, 183, 187, 311-312 uniform contract modeling and, 186-187 service inventory modeling, uniform contract modeling and, 183-186 service modeling, 160-161 analyzing processing requirements, 176-177 applying service-orientation, 174, 181 associating service capability candidates with resources, 172 business process decomposition, 164 defining entity service candidates, 166 defining microservice candidates, 180 defining utility service candidates, 178 filtering actions, 165 granularity, 188 identifying non-agnostic logic, 169 identifying resources, 170-171 identifying service composition candidates, 175 process for, 165

resources versus entities, 189 revising service capability candidate groupings, 182-183 revising service composition candidates, 181 **REST** services, 21 backwards compatibility, 268-270 compatibility considerations, 276-279 forwards compatibility, 271-273 service normalization, 135 versioning, 266,286 website for information, 10 **REST** service contracts benefits of, 220 design considerations by service model, 221-225 case study, 226-230 guidelines for, 231-236, 239-258 return on investment, Increased ROI goal/benefit, 48,50 reusability of solution logic, 35 Reusable Contract design pattern, 233, 355 ROI (return on investment), 48, 50

## S

Schema Centralization design pattern, 194, 222, 277, 356 schemas, designing for media types, 244-245 separation of concerns, 24-25 Service Abstraction design principle, 27, 73, 80, 150, 223, 248 interoperability, 45 profile, 294 Service Agent design pattern, 76, 357 service agents, 76-77 service architecture, 70-76 Service Autonomy design principle, 27, 73, 150, 174, 194 interoperability, 45 profile, 297 service boundaries, 134 service candidates, 115 service capabilities, 76 service capability candidates analyzing processing requirements, 152, 176-177 associating with resources, 172 composition and recomposition, 127-133

## 390

defined, 115 revising groupings, 157, 182-183 Service Composability design principle, 29, 68, 103, 127, 213 interoperability, 45 profile, 302-303 service composition applications as, 38-43 defined, 24, 26, 77 of service capability candidates, 127-133 service-orientation and, 124-127 symbols, 24 service composition architecture, 70, 77-83 service composition candidates identifying, 151, 175 revising, 156, 181 service consumers, 23 service contracts, 21, 74-75 REST benefits of, 220 design considerations, 221-230 design guidelines, 231-236, 239-258 Web services benefits of, 192 design considerations, 193-208 design guidelines, 208-216 Service Data Replication design pattern, 224, 358 service deployment and maintenance, 105 service development, 103 Service Discoverability design principle, 28, 106 interoperability, 45 profile, 300-301 service discovery, 106 Service Encapsulation design pattern, 67, 133, 359 service encapsulation stage (service layers), 116-117 Service Façade design pattern, 193, 195, 221, 223, 360

service granularity, 210 service inventories

service boundaries, 134

uniform contract design considerations, 231

HTTP complex method design, 246-249

HTTP header design, 233-235

defined. 25-26

symbols, 25

HTTP method design, 231-233 HTTP response code customization, 240-241 HTTP response code design, 235-236, 239-240 media types, 242-244 schema design, 244-245 stateful complex methods, 256-258 stateless complex methods, 249-256 service inventory analysis, 96-97 service inventory architecture, 70, 83-85 service inventory blueprint, 84, 96-97 service inventory modeling (REST), uniform contract modeling and, 183-186 service layers decomposition stage, 115-124 defined. 114 service logic design, 103 Service Loose Coupling design principle, 26, 150.223 interoperability, 45 profile, 293 service modeling defined, 100 primitive process steps, 112 REST service modeling, 160-161 analyzing processing requirements, 176-177 applying service-orientation, 174, 181 associating service capability candidates with resources, 172 business process decomposition, 164 defining entity service candidates, 166 defining microservice candidates, 180 defining utility service candidates, 178 filtering actions, 165 granularity, 188 identifying non-agnostic logic, 169 identifying resources, 170-171 identifying service composition candidates, 175 process for, 165 resources versus entities, 189 revising service capability candidate groupings, 182-183 revising service composition candidates, 181 Web services, 140 analyzing processing requirements, 152 applying service-orientation, 150, 155

#### Index

#### Index

business process decomposition, 142 defining entity service candidates, 146 defining microservice candidates, 154 defining utility service candidates, 153 filtering actions, 144 identifying non-agnostic logic, 149 identifying service composition candidates, 151 revising service capability candidate groupings, 157 revising service composition candidates, 156 service models defined. 113 design considerations for REST service contracts, 221-225 for Web service contracts, 193-198 list of. 113 service normalization, 134 Service Normalization design pattern, 135, 166, 361 service-orientation applications in, 38-43 applying in service modeling, 150, 155, 174, 181 defined, 26 design characteristics of, 34-35 application-specific logic, reducing, 36 interoperability, 37-38 overall solution logic, reducing, 36-37 reusable solution logic, 35 as design paradigm, 24-25 elements of, 26 goals and benefits of, 43 Increased Business and Technology Domain Alignment, 48-49 Increased Federation, 46 Increased Intrinsic Interoperability, 44-45 Increased Organizational Agility, 50-52 Increased ROI, 48-50 Increased Vendor Diversification Options, 47-48 Reduced IT Burden, 52-53 integration and, 40-42 pillars of, 54 balanced scope, 55-58, 97 discipline, 55 education, 55 teamwork. 54

problems solved by, 29 architecture complexity, 33 efficiency, lack of, 32 enterprise bloat, 32-33 integration challenges, 34 silo-based application architecture, 29-31 wastefulness, 31-32 result of, 86-90 service composition and, 124-127 service-orientation design principles. See design principles service-oriented analysis. 97-100 service-oriented architecture. See SOA Service-Oriented Architecture: Concepts, Technology, and Design, 2-3 service-oriented design, 101-102 service-oriented enterprise architecture, 70, 85-86 service-oriented solution logic, 26 service profile documents, 76 Service Reusability design principle, 27, 194-195.213 interoperability, 45 profile, 295-296 services as collections of capabilities, 22-23 defined, 21, 26 explained, 20-21 **REST** services, 21 symbols for, 21-22 Web services, 21 services contracts, 21 Service Statelessness design principle, 27, 73, 198 interoperability, 45 profile, 298-299 service testing, 103-104 service usage and monitoring, 105-106 service versioning, 106-107 silo-based application architecture, 29-31 SOA (service-oriented architecture) characteristics of, 61-69 business-driven. 61-63 composition-centric, 68-69 enterprise-centric, 66-67 vendor-neutral. 63-65 design priorities, 69

### 392

types of, 70-71 service architecture, 71-76 service composition architecture, 77-83 service inventory architecture, 83-85 service-oriented enterprise architecture, 85-86 SOA adoption planning, 95 SOACP (SOA Certified Professional), 10 SOA Design Patterns, 3, 89, 320-321 **SOA Governance: Governing Shared Services** On-Premise & in the Cloud, 3, 107 **SOA Manifesto** annotated version. 367-382 design priorities, 69 SOA patterns. See design patterns SOAP-based Web services. See Web services SOAP messages, attribute values, 216 SOA Principles of Service Design, 3, 290 SOA projects delivery strategies and methodology, 91-92 stages of, 94-95 organizational roles and, 107-109 service deployment and maintenance, 105 service development, 103 service discovery, 106 service inventory analysis, 96-97 service logic design, 103 service-oriented analysis, 97-100 service-oriented design, 101-102 service testing, 103-104 service usage and monitoring, 105-106 service versioning, 106-107 SOA adoption planning, 95 SOA with REST: Principles, Patterns & **Constraints for Building Enterprise Solutions** with REST, 3, 220, 306 solution logic application-specific logic, reducing, 36 overall logic, reducing, 36-37 reusability, 35 Standardized Service Contract design principle, 26.103.223-224 interoperability, 45 profile, 291-292 stateful complex methods, 256-258 stateless complex methods, 249-256

Stateless constraint, 186, 249, 256-257 profile, 308-309 State Messaging design pattern, 198, 362 State Repository design pattern, 198, 363 Store complex method, 247, 250-251 strict versioning strategy, 282-285 structured pattern languages advantages of, 320 defined, 320 symbols, 21-22 legend, 9 service composition, 24 service inventory, 25

## Т

task services defined, 113 design considerations for REST service contracts, 225 for Web services, 196-198 task service stage (service layers), 123-124 teamwork (service-orientation pillar), 54 technology architecture. See architecture testing stage (SOA projects), 103-104 top-down project delivery strategy, 91-92 Trans complex method, 256 Transit Line Systems, Inc. case study. See case studies, Transit Line Systems, Inc. (TLS), 14

# U

Uniform Contract constraint, 183, 187, 245 profile, 311-312 uniform contract media types, compatibility, 277-279 uniform contract modeling REST constraints and, 186-187 REST service inventory modeling and, 183-186 uniform contracts, design considerations, 231 HTTP complex method design, 246-249 HTTP header design, 233-235 HTTP method design, 231-233 HTTP response code customization, 240-241 HTTP response code design, 235-236, 239-240 media types, 242-244 schema design, 244-245 stateful complex methods, 256-258 stateless complex methods, 249-256

Index

Index

#### updates, 9

Utility Abstraction design pattern, 133, 364 utility abstraction stage (service layers), 120 utility service candidates, defining, 153, 178 utility services defined, 113 design considerations for REST service contracts, 222-223 for Web services, 194, 195

#### V

Validation Abstraction design pattern, 214, 245,365 vendor diversification, Increased Vendor Diversification Options goal/benefit, 47-48 vendor-neutral (SOA characteristic), 63-65 Version Identification design pattern, 279, 366 version identifiers, 279-281 versioning. See also compatibility compatibility and, 267 backwards compatibility, 267-270 compatible changes, 273-275 forwards compatibility, 271-273 incompatible changes, 275-276 constraint granularity and, 266-267 dependencies and, 264 REST services, 266, 286 strategies, 282 comparison of, 285 flexible strategy, 283-284 loose strategy, 284 strict strategy, 282-283 version identifiers, 279-281 Web services, 265-266 versioning stage (SOA projects), 106-107

## W

Web Service Contract Design and Versioning or SOA, 192, 245 Web service contracts benefits of, 192 design considerations *case study*, 198-208 guidelines for, 208-216 by service model, 193-198 Web services backwards compatibility, 267-268 extensibility, 212-213 forwards compatibility, 271 granularity, 210-212 naming standards, 208-209 service modeling, 140 analyzing processing requirements, 152 applying service-orientation, 150, 155 business process decomposition, 142 defining entity service candidates, 146 defining microservice candidates. 154 defining utility service candidates, 153 filtering actions, 144 identifying non-agnostic logic, 149 identifying service composition candidates, 151 revising service capability candidate groupings, 157 revising service composition candidates, 156 service normalization, 135 versioning, 265-266 websites www.arcitura.com/notation,9 www.bigdatapatterns.org, 3 www.bigdatascienceschool.com, 11 www.cloudpatterns.org, 3, 60 www.cloudschool.com, 10 www.serviceorientation.com, 10, 290 www.servicetechbooks.com, 6, 9, 11, 290, 306, 321 www.servicetechspecs.com, 10 www.soa-manifesto.com, 8 www.soapatterns.org, 3, 8, 321 www.soaschool.com.10 www.whatiscloud.com.60 www.whatisrest.com, 10, 306 WSDL documents as modules, 214 namespaces, 215