
# SECOND EDITION SECOND EDITION SECOND EDITION

SUSAN M. WEINSCHENK, Ph.D.



SHARE WITH OTHERS

 $8^{+}$ 


in

Ju

# 

# **100 THINGS** EVERY DESIGNER NEEDS TO KNOW ABOUT PEOPLE

SUSAN M. WEINSCHENK, Ph.D.



#### 100 Things Every Designer Needs to Know About People

Susan Weinschenk

Peachpit Press www.peachpit.com

Copyright © 2020 by Susan Weinschenk. All Rights Reserved.

Peachpit Press is an imprint of Pearson Education, Inc. To report errors, please send a note to errata@peachpit.com

#### Notice of Rights

This publication is protected by copyright, and permission should be obtained from the publisher prior to any prohibited reproduction, storage in a retrieval system, or transmission in any form or by any means, electronic, mechanical, photocopying, recording, or otherwise. For information regarding permissions, request forms and the appropriate contacts within the Pearson Education Global Rights & Permissions department, please visit www. pearson.com/permissions.

#### Notice of Liability

The information in this book is distributed on an "As Is" basis, without warranty. While every precaution has been taken in the preparation of the book, neither the author nor Peachpit shall have any liability to any person or entity with respect to any loss or damage caused or alleged to be caused directly or indirectly by the instructions contained in this book or by the computer software and hardware products described in it.

#### Trademarks

Unless otherwise indicated herein, any third party trademarks that may appear in this work are the property of their respective owners and any references to third party trademarks, logos or other trade dress are for demonstrative or descriptive purposes only. Such references are not intended to imply any sponsorship, endorsement, authorization, or promotion of Pearson Education, Inc. products by the owners of such marks, or any relationship between the owner and Pearson Education, Inc., or its affiliates, authors, licensees or distributors.

Executive Editor: Laura Norman Development Editor: Jeff Riley Senior Production Editor: Tracey Croom Copy Editor: Scout Festa Compositor: Maureen Forys, Happenstance Type-O-Rama Proofreader: Kim Wimpsett Indexer: James Minkin Cover Design: Mimi Heft with Chuti Prasertsith Interior Design: Maureen Forys, Happenstance Type-O-Rama

ISBN 13: 978-0-13-674691-1 ISBN 10: 0-13-674691-8

ScoutAutomatedPrintCode

#### ACKNOWLEDGMENTS

I am grateful to Jeff Riley, my developmental editor, who helped me with the first and second editions of this book and many other books in between. Thank you to the Pearson team for their support and great work on cover design, graphics, layout, publishing, and distributing.

#### DEDICATION

Dedicated to the memory of Miles and Jeanette Schwartz. Wish you were here to share the book with.

# CONTENTS

#### THE PSYCHOLOGY OF DESIGN

xv

#### **HOW PEOPLE SEE**

1	WHAT YOU SEE ISN'T WHAT YOUR BRAIN GETS	2
2	PERIPHERAL VISION IS USED MORE THAN CENTRAL VISION TO GET THE GIST OF WHAT YOU SEE	5
3	PEOPLE IDENTIFY OBJECTS BY RECOGNIZING PATTERNS	8
4	THERE'S A SPECIAL PART OF THE BRAIN JUST FOR RECOGNIZING FACES	10
5	THERE'S A SPECIAL PART OF THE BRAIN FOR PROCESSING SIMPLE VISUAL FEATURES	13
6	PEOPLE SCAN SCREENS BASED ON PAST EXPERIENCE AND EXPECTATIONS	15
7	PEOPLE SEE CUES THAT TELL THEM WHAT TO DO WITH AN OBJECT	17
8	PEOPLE CAN MISS CHANGES IN THEIR VISUAL FIELDS	21
9	PEOPLE BELIEVE THAT THINGS THAT ARE CLOSE TOGETHER BELONG TOGETHER	23
10	RED AND BLUE TOGETHER ARE HARD ON THE EYES	24
11	NINE PERCENT OF MEN AND ONE-HALF PERCENT OF WOMEN ARE COLOR-BLIND	25
12	COLORS MEAN DIFFERENT THINGS TO DIFFERENT CULTURES	29

#### HOW PEOPLE READ

13	IT'S A MYTH THAT WORDS IN ALL CAPS ARE INHERENTLY	
	HARD TO READ	32
14	READING AND COMPREHENDING ARE TWO DIFFERENT THINGS	35

15	PATTERN RECOGNITION HELPS PEOPLE IDENTIFY LETTERS IN	
	DIFFERENT FONTS	40
16	FONT SIZE MATTERS	43
17	READING A SCREEN IS HARDER THAN READING PAPER	45
18	PEOPLE READ FASTER WITH A LONGER LINE LENGTH,	
	BUT THEY PREFER A SHORTER LINE LENGTH	46

#### HOW PEOPLE REMEMBER

19	SHORT-TERM MEMORY IS LIMITED	50
20	PEOPLE REMEMBER ONLY FOUR ITEMS AT ONCE	52
21	PEOPLE HAVE TO USE INFORMATION TO MAKE IT STICK	55
22	IT'S EASIER TO RECOGNIZE INFORMATION THAN RECALL IT	57
23	MEMORY TAKES A LOT OF MENTAL RESOURCES	59
24	PEOPLE RECONSTRUCT MEMORIES EACH TIME THEY REMEMBER THEM	61
25	IT'S A GOOD THING THAT PEOPLE FORGET	63
26	THE MOST VIVID MEMORIES ARE WRONG	65

#### HOW PEOPLE THINK

27	PEOPLE PROCESS INFORMATION BETTER IN BITE-SIZED CHUNKS	68
28	SOME TYPES OF MENTAL PROCESSING ARE MORE CHALLENGING THAN OTHERS	71
29	MINDS WANDER 30 PERCENT OF THE TIME	74
30	THE MORE UNCERTAIN PEOPLE ARE, THE MORE THEY DEFEND THEIR IDEAS	76
31	PEOPLE CREATE MENTAL MODELS	78
32	PEOPLE INTERACT WITH CONCEPTUAL MODELS	80
33	PEOPLE PROCESS INFORMATION BEST IN STORY FORM	82
34	PEOPLE LEARN BEST FROM EXAMPLES	85
35	PEOPLE ARE DRIVEN TO CREATE CATEGORIES	87

36	TIME IS RELATIVE	89
37	PEOPLE SCREEN OUT INFORMATION THAT DOESN'T FIT THEIR BELIEFS	91
38	PEOPLE CAN BE IN A FLOW STATE	93
39	CULTURE AFFECTS HOW PEOPLE THINK	95

#### HOW PEOPLE FOCUS THEIR ATTENTION

40	ATTENTION IS SELECTIVE	98
41	PEOPLE HABITUATE TO INFORMATION	100
42	WELL-PRACTICED SKILLS DON'T REQUIRE CONSCIOUS ATTENTION	101
43	EXPECTATIONS OF FREQUENCY AFFECT ATTENTION	103
44	SUSTAINED ATTENTION LASTS ABOUT 10 MINUTES	105
45	PEOPLE PAY ATTENTION ONLY TO SALIENT CUES	106
46	PEOPLE ARE WORSE AT MULTITASKING THAN THEY THINK	107
47	DANGER, FOOD, SEX, MOVEMENT, FACES, AND STORIES GET THE MOST ATTENTION	110
	THE MOST ATTENTION	110
48	LOUD NOISES STARTLE AND GET ATTENTION	112
49	FOR PEOPLE TO PAY ATTENTION TO SOMETHING, THEY MUST	
	FIRST PERCEIVE IT	114

#### WHAT MOTIVATES PEOPLE

50	PEOPLE ARE MORE MOTIVATED AS THEY GET CLOSER TO A GOAL	118
51	VARIABLE REWARDS ARE POWERFUL	120
52	DOPAMINE STIMULATES THE SEEKING OF INFORMATION	123
53	UNPREDICTABILITY KEEPS PEOPLE SEARCHING	125
54	PEOPLE ARE MORE MOTIVATED BY INTRINSIC REWARDS THAN BY EXTRINSIC REWARDS	127
55	PEOPLE ARE MOTIVATED BY PROGRESS, MASTERY, AND CONTROL	129
56	PEOPLE ARE MOTIVATED BY SOCIAL NORMS	131

57	PEOPLE ARE INHERENTLY LAZY	132
58	PEOPLE WILL LOOK FOR SHORTCUTS ONLY IF THE SHORTCUTS ARE EASY	135
59	PEOPLE ASSUME IT'S YOU, NOT THE SITUATION	136
60	FORMING OR CHANGING A HABIT IS EASIER THAN YOU THINK	138
61	PEOPLE ARE MORE MOTIVATED TO COMPETE WHEN THERE ARE FEWER COMPETITORS	140
62	PEOPLE ARE MOTIVATED BY AUTONOMY	142

#### PEOPLE ARE SOCIAL ANIMALS

63	THE "STRONG TIE" GROUP SIZE LIMIT IS 150 PEOPLE	144
64	PEOPLE ARE HARD WIRED FOR IMITATION AND EMPATHY	147
65	DOING THINGS TOGETHER BONDS PEOPLE TOGETHER	149
66	PEOPLE EXPECT ONLINE INTERACTIONS TO FOLLOW SOCIAL RULES	151
67	PEOPLE LIE TO DIFFERING DEGREES DEPENDING ON THE MEDIUM	153
68	SPEAKERS' BRAINS AND LISTENERS' BRAINS SYNC UP DURING COMMUNICATION	156
69	THE BRAIN RESPONDS UNIQUELY TO PEOPLE YOU KNOW PERSONALLY	157
70	LAUGHTER BONDS PEOPLE TOGETHER	159
71	PEOPLE CAN TELL WHEN A SMILE IS REAL OR FAKE MORE ACCURATELY WITH VIDEO	162

#### HOW PEOPLE FEEL

72	SOME EMOTIONS MAY BE UNIVERSAL	166
73	POSITIVE FEELINGS ABOUT A GROUP CAN LEAD TO GROUPTHINK	169
74	STORIES AND ANECDOTES PERSUADE MORE THAN DATA ALONE	170
75	IF PEOPLE CAN'T FEEL, THEN THEY CAN'T DECIDE	171
76	PEOPLE ARE PROGRAMMED TO ENJOY SURPRISES	173
77	PEOPLE ARE HAPPIER WHEN THEY'RE BUSY	175

78	PASTORAL SCENES MAKE PEOPLE HAPPY	177
79	PEOPLE USE "LOOK AND FEEL" AS THEIR FIRST INDICATOR OF TRUST	179
80	LISTENING TO MUSIC RELEASES DOPAMINE IN THE BRAIN	181
81	THE MORE DIFFICULT SOMETHING IS TO ACHIEVE, THE MORE PEOPLE LIKE IT	182
82	PEOPLE OVERESTIMATE REACTIONS TO FUTURE EVENTS	184
83	PEOPLE FEEL MORE POSITIVE BEFORE AND AFTER AN EVENT THAN DURING IT	185
84	PEOPLE WANT WHAT IS FAMILIAR WHEN THEY'RE SAD OR SCARED	187

#### **PEOPLE MAKE MISTAKES**

85	PEOPLE WILL ALWAYS MAKE MISTAKES; THERE IS NO FAIL-SAFE	
	PRODUCT	190
86	PEOPLE MAKE ERRORS WHEN THEY ARE UNDER STRESS	192
87	NOT ALL MISTAKES ARE BAD	196
88	PEOPLE MAKE PREDICTABLE TYPES OF ERRORS	197
89	PEOPLE USE DIFFERENT ERROR STRATEGIES	200

#### HOW PEOPLE DECIDE

90	PEOPLE MAKE MOST DECISIONS UNCONSCIOUSLY	204
91	THE UNCONSCIOUS KNOWS FIRST	206
92	PEOPLE WANT MORE CHOICES AND INFORMATION THAN THEY CAN PROCESS	208
93	PEOPLE THINK CHOICE EQUALS CONTROL	210
94	PEOPLE MAY CARE ABOUT TIME MORE THAN THEY CARE ABOUT MONEY	212
95	MOOD INFLUENCES THE DECISION- MAKING PROCESS	214
96	YOU CAN ENGINEER BETTER GROUP DECISIONS	216
97	PEOPLE MAKE HABIT-BASED DECISIONS OR VALUE-BASED DECISIONS, BUT NOT BOTH AT THE SAME TIME	218

98	WHEN PEOPLE ARE UNCERTAIN, THEY LET OTHERS DECIDE WHAT TO DO	220
99	PEOPLE THINK OTHERS ARE MORE EASILY INFLUENCED THAN THEY ARE THEMSELVES	222
100	PEOPLE VALUE A PRODUCT MORE HIGHLY WHEN IT'S PHYSICALLY IN FRONT OF THEM	224
	REFERENCES	227
	INDEX	237

# THE PSYCHOLOGY OF DESIGN

Whether you're designing a website, an app, software, or a medical device, the more you know about people, the better experience you will be able to design for your audience.

Your audience's experience is profoundly impacted by what you know—or don't know—about them.

How do they think? How do they decide? What motivates them to click or purchase or whatever it is you want them to do?

You'll learn these things in this book.

You'll also learn what grabs attention, what errors people make and why, and other things that will help you design.

And you'll design better because I've already done most of the heavy lifting for you. I'm one of those strange people who like to read research. Lots and lots of research. So I read—or in some cases, re-read—dozens of books and hundreds of research articles. I picked my favorite theories, concepts, and research studies and combined them with the experience I've gained throughout the many years I've been designing technology interfaces.

And you're holding the result: 100 things I think you need to know about people.

Note about the second edition: When I wrote the first edition of this book, I hoped, of course, that it would be a popular, widely read book. But I didn't know if people would respond to it or not. It's been a surprise and a heart warming experience to have the reaction to the book be so positive. The first edition has been translated into several languages and used as a textbook in many universities, and people often show me their well-used book with marks and sticky notes and highlights.

It's been several years since I wrote the first edition, and most of the material has stood the test of time. There is some new research, however, so I decided it was time to do a second edition. I've done updates, and tweaked explanations, wordings, and images, to make sure the book stays current.

A big thank-you to all my readers for your support.

Susan Weinschenk, Ph.D. Edgar, WI June 2020


# HOW PEOPLE SEE

Vision trumps all the senses. Half of the brain's resources are dedicated to seeing and interpreting what we see. What our eyes physically perceive is only one part of the story. The images coming in to our brains are changed and interpreted. It's really our brains that are "seeing."

# 1 WHAT YOU SEE ISN'T WHAT YOUR BRAIN GETS

You think that as you're walking around looking at the world, your eyes are sending information to your brain, which processes it and gives you a realistic experience of "what's out there." But the truth is that what your brain comes up with *isn't* exactly what your eyes are seeing. Your brain is constantly interpreting everything you see. Take a look at **Figure 1.1**, for example.

What do you see? At first you probably see a triangle with a black border in the background and an upside-down white triangle on top of it. Of course, that's not really what's there, is it? In reality there are merely lines and partial circles. Your brain creates the shape of an upside-down triangle out of empty space, because that's what it expects to see. This particular illusion is called a Kanizsa triangle, named for the Italian psychologist Gaetano Kanizsa, who developed it in 1955. Now look at **Figure 1.2**, which creates a similar illusion with a rectangle.



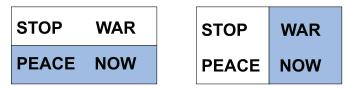
**FIGURE 1.1** You see triangles, but they are not really there

FIGURE 1.2 An example of a Kanizsa rectangle

#### THE BRAIN CREATES SHORTCUTS

Your brain creates these shortcuts in order to quickly make sense out of the world around you. Your brain receives millions of sensory inputs every second (the estimate is 40 million), and it's trying to make sense of all of that input. It uses rules of thumb, based on past experience, to make guesses about what you see. Most of the time that works, but sometimes it causes errors.

You can influence what people see, or think they see, by the use of shapes and colors. **Figure 1.3** shows how color can draw attention to one message over another.





#### 🔀 If you need to see in the dark, don't look straight ahead

The eye has 7 million cones that are sensitive to bright light and 125 million rods that are sensitive to low light. The cones are in the fovea (central area of vision), and the rods are less central. So if you're in low light, you'll see better if you don't look right at the area you're trying to see.

#### Optical illusions show us the errors

Optical illusions are examples of how the brain misinterprets what the eyes see. For example, in **Figure 1.4** the line on the left looks longer than the line on the right, but they're actually the same length. Named for Franz Müller-Lyer, who created it in 1889, this is one of the oldest optical illusions.

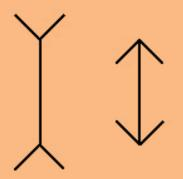


FIGURE 1.4 These lines are actually the same length

#### We see in 2D, not 3D

Light rays enter the eye through the cornea and lens. The lens focuses an image on the retina. On the retina it is always a two-dimensional representation, even if it is a threedimensional object. This image is sent to the visual cortex in the brain, and that's where recognition of patterns takes place—for example, "Oh, I recognize that as a door." The visual cortex turns the 2D image into a 3D representation.



- What you think people are going to see when you design a product may or may not be what they actually see. What people see might depend on their background, knowledge, familiarity with what they are looking at, and expectations.
- You might be able to persuade people to see things in a certain way, depending on how you present information and visual elements. You can use shading or colors to make it look like some things go together and others don't.

## **2** PERIPHERAL VISION IS USED MORE THAN CENTRAL VISION TO GET THE GIST OF WHAT YOU SEE

You have two types of vision: central and peripheral. Central vision is what you use to look at things directly and to see details. Peripheral vision encompasses the rest of the visual field—areas that are visible but that you're not looking at directly. Being able to see things out of the corner of your eye is certainly useful, but research from Kansas State University shows that peripheral vision is more important in understanding the world around us than most people realize. It seems that we get information on what type of scene we're looking at from our peripheral vision.

#### $\star$ Why movement on a screen is so annoying

People can't help but notice movement in their peripheral vision. For example, if you're reading text on a screen and there's a video that starts to play off to the side, you can't help but look at it. This can be quite annoying if you're trying to concentrate on reading the text in front of you. This is peripheral vision at work! This is why advertisers use blinking and flashing in the ads that are at the periphery of web pages. Even though we may find it annoying, it does get our attention.

Adam Larson and Lester Loschky (2009) conducted research on central and peripheral vision in 2009, and Loschky conducted even more research in 2019. In the research they showed people photographs of common scenes, such as a kitchen or a living room, or outdoor scenes of cities and mountains. In some of the photographs the outside of the image was obscured, and in others the central part of the image was obscured (**Fig-ure 2.1**). Then they asked the research participants to identify what they were looking at.

Loschky found that if the central part of the photo was missing, people could still identify what they were looking at. But when the peripheral part of the image was missing, they had a much harder time identifying what they were looking at. Loschky concluded that central vision is critical for specific object recognition, but peripheral vision is used for getting the gist of a scene.





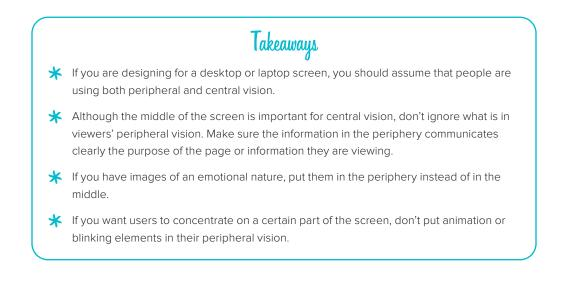
FIGURE 2.1 A photo used in the original Larson and Loschky research

If someone is looking at a desktop screen, you can assume that they are using both peripheral and central vision. The same is true if they are looking at a laptop screen or a large tablet. With mobile screens, depending on the size of the device, it is possible that there is no peripheral vision available on the screen.

#### Peripheral vision kept our ancestors alive on the savannah

The theory, from an evolutionary standpoint, is that early humans who were sharpening their flint or looking up at the clouds and yet still noticed that a lion was coming at them in their peripheral vision survived to pass on their genes. Those with poor peripheral vision didn't survive to pass on genes.

Additional research confirms this idea. Dimitri Bayle (2009) placed pictures of fearful objects in subjects' peripheral vision or central vision. Then he measured how long it took for the amygdala (the emotional part of the brain that responds to fearful images) to react. When the fearful object was shown in the central vision, it took from 140 to 190 milliseconds for the amygdala to react. But when objects were shown in peripheral vision, it took only 80 milliseconds for the amygdala to react.



# **3** PEOPLE IDENTIFY OBJECTS BY RECOGNIZING PATTERNS

Recognizing patterns helps you make quick sense of the sensory input that comes to you every second. Your eyes and brain want to create patterns, even if there are no real patterns there. In **Figure 3.1**, you probably see four sets of two dots each rather than eight individual dots. You interpret the white space, or lack of it, as a pattern.



FIGURE 3.1 Your brain wants to see patterns

#### THE GEON THEORY OF OBJECT RECOGNITION

There have been many theories over the years about how we see and recognize objects. An early theory was that the brain has a memory bank that stores millions of objects, and when you see an object, you compare it with all the items in your memory bank until you find the one that matches. But research now suggests that you recognize basic shapes in what you are looking at, and use these basic shapes, called geometric icons (or geons), to identify objects. Irving Biederman came up with the idea of geons in 1987 (**Figure 3.2**). It's thought that there are 24 basic shapes that we recognize; they form the building blocks of all the objects we see and identify.

If you want people to quickly recognize what an object is, you should make use of simple shapes. This makes it easier to recognize the basic geons that make up the shape. The smaller the object to recognize (for example, a small icon of a printer or a document), the more important it is to use simple geons without a lot of embellishment.

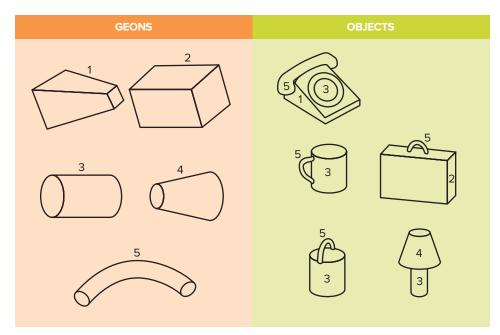
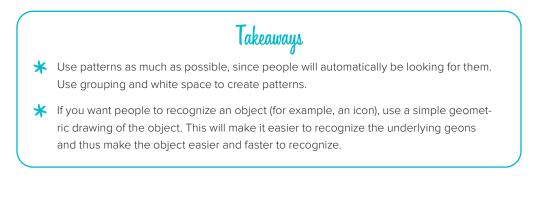


FIGURE 3.2 Some samples of Biederman's geons



# 4 THERE'S A SPECIAL PART OF THE BRAIN JUST FOR RECOGNIZING FACES

Imagine that you're walking down a busy street in a large city when you suddenly see the face of a family member. Even if you were not expecting to see this person and even if there are dozens or even hundreds of people in your visual field, you will immediately recognize him or her as your relative. You'll also have an accompanying emotional response, be it love, hate, fear, or otherwise.

Although the visual cortex is huge and takes up significant brain resources, there is a special part of the brain outside the visual cortex whose sole purpose is to recognize faces. Identified by Nancy Kanwisher (1997), the fusiform face area (FFA) allows faces to bypass the brain's usual interpretive channels and helps us identify them more quickly than objects. The FFA is also near the amygdala, the brain's emotional center.

This means that faces grab our attention and also evoke an emotional response. If you show faces in your design, on a page or screen, it will grab attention immediately and convey emotional information.

If you want to use faces to grab attention and evoke an emotional response, make sure that the face is facing forward (not in profile), large enough to be easily seen, and showing the emotion you want to convey.

#### People with autism don't view faces with the FFA

Research by Karen Pierce (2001) showed that people with autism don't use the FFA when looking at faces. Instead, they use other, regular pathways in the brain and visual cortex that are normally used to recognize and interpret objects but not faces.

#### ✤ We look where the face looks

Eye-tracking research shows that if a face in a picture looks away from us and toward a product on a web page (**Figure 4.1**), we tend to also look at the product.

But remember, just because people look at something, it doesn't mean they're paying attention. You'll have to decide whether you want to establish an emotional connection (the face looking right at the viewer) or to direct attention (the face looking directly at a product).



FIGURE 4.1 We look where the person looks

#### 🔀 People are born with a preference for faces

Research by Catherine Mondloch et al. (1999) shows that newborns less than an hour old prefer looking at something that has facial features. The FFA's sensitivity to faces appears to be something we are born with.

### The eyes have it: people decide who and what is alive by looking at the eyes

Christine Looser and T. Wheatley (2010) took pictures of people and then morphed them in stages into inanimate mannequin faces. In the research, subjects are shown the stages and asked to decide when the picture is no longer a human and alive. **Figure 4.2** shows examples of the pictures. Their research found that subjects say the pictures no longer show someone who is alive at about the 75 percent mark. They also found that people primarily use the eyes to decide whether a picture shows someone who is human and alive.



FIGURE 4.2 An example of Looser and Wheatley's people-to-mannequin faces

# INDEX

2D vs. 3D vision, 4

#### Α

Aaker, Jennifer, 212 Aarts, Henk, 127 academic success, 51 action possibilities, 17 affordance cues, 17–20 algorithmic work, 128 Alloway, Tracy, 51 animal laughter, 160 anticipation, 124, 181, 185 ARCS model, 70 Aristotle, 82 Aronson, Elliot, 182 arousal levels of emotional, 167 performance related to, 192-193 Art Instinct, The (Dutton), 177 Art of Choosing, The (Ivengar), 208, 210 attention, 97-115 flow state and, 93 frequency expectations and, 103–104 information habituation and, 100 items getting the most, 110-111 multitasking and, 107–109 salient cues and, 106 selective, 98-99 signal detection theory and, 114–115 sounds for getting, 112-113 sustained span of, 105 well-practiced skills and, 101 working memory and, 50 attention restoration therapy, 178 attitudes vs. emotions, 166 auditory stimuli, 112-113 autism, 10 autonomy, 142

#### В

Baddeley, Alan, 52 Bahrami, Bahador, 217 Bandura, Albert, 154 Bargh, John, 148 basal ganglia, 90, 94

Batson, C., 89 Bayle, Dimitri, 6 Bechara, Antoine, 171, 206 Begley, Sharon, 96 beliefs cognitive dissonance and, 76-77 confirmation bias and, 91–92 Bellenkes, Andrew, 103 Belova, Marina, 173 Berman, Mark, 178 Berns, Gregory, 173 Berridge, Kent, 123 Biederman, Irving, 8 body language, 148 bonding laughter and social, 159–161 synchronous activity and, 149-150 Boyd, John, 89 brain emotional mirroring and, 172 facial recognition and, 10-12 memory and, 50, 55 mental processing and, 68 mirror neurons in, 147, 148, 156 response to friends/relatives, 157-158 synced during communication, 156 three parts of, 110 time perception and, 90 visual processing and, 2-4, 13-14 wandering mind and, 74 word processing and, 38 brain scans cultural differences and, 96 time perception and, 90 wandering minds and, 74 working memory and, 50, 51 Broadbent, Donald, 53 Bushong, Ben, 224

#### С

camouflage, 28 Canessa, Nicola, 172 card-sorting exercise, 87 Carlsson, Arvid, 123 categorizing, 87–88 Cattell, James, 32 cellphones multitasking and use of, 107–108 See also phone conversations central vision. 5-7 Chabris, Christopher, 21, 83 change blindness, 21 Chartrand, Tanya, 148 Chen, Yi-Fen, 221 chimpanzee memory study, 54 choices control related to. 210-211 study on making, 208-209 chromostereopsis, 24 Chua, Hannah, 95 chunking information, 52, 54 classical conditioning, 139 cognitive dissonance, 76–77, 182 cognitive illusion, 91 cognitive load, 71, 73 color-blindness, 25-28 colors chromostereopsis and, 24 cultural meaning of, 29, 30 deficiencies in seeina. 25-28 influence of shapes and, 3, 13-14 moods affected by, 30 commission errors, 197 competition, 140-141 conceptual models, 80-81 confirmation bias, 91-92 contingent rewards, 127 continuous reinforcement schedules, 122 control autonomy and, 142 choice related to. 210-211 flow state and, 93 Cowan, Nelson, 52 Craik, Kenneth, 78 creativity, mind wandering and, 75 Csikszentmihalyi, Mihaly, 93 cues affordance, 17–20 salient, 106 culture color meaning and, 29, 30 emotional expression and, 166 thinking related to, 95-96 Custers, Ruud, 127

#### D

danger attention grabbed by, 110–111 unconscious awareness of, 206–207 Darley, John, 89, 220 Davis, Joshua, 171 daydreaming, 74 De Vries, Marieke, 187, 214 decision-making, 203-226 choice related to. 208-211 emotions and, 171-172 group process and, 216-217 habit-based vs. value-based. 218-219 mood as influence on, 214-215 product display and, 224-226 social validation and. 220–223 third-person effect and, 222 time vs. money in, 212-213 unconscious, 204-207 decorative fonts, 41 defaults and shortcuts. 135 Design of Everyday Things, The (Norman), 17 disasters, natural vs. man-made, 137 Dodson, John, 192 Don't Make Me Think (Krug), 70, 132 dopamine system, 123-124 breaking dopamine loops, 126 monetary rewards and, 128 music listening and, 181 unpredictability and, 125–126 dreaming, memory and, 60 Drive (Pink), 128, 130 dropdown menus, 64 Duchenne smiles, 162-163 Duchenne, Guillaume, 162 Dunbar, Robin, 144, 146 Dunbar's number, 144–145 Dutton, Denis, 177 Dyson, Mary, 46

#### E

Ebbinghaus, Hermann, 63 Ekman, Paul, 166-167 email determining lying in, 154 dopamine system and, 123, 125 Emberson, Lauren, 108 emotions, 165-188 arousal levels for, 167 before and after events. 185–186 brain mirroring of, 172 busyness and, 175-176 decision-making and, 171–172 difficult achievements and, 182-183 familiarity and, 187–188 groupthink and positive, 169 happiness and, 175–178, 179–180 moods distinguished from, 166 music listening and, 181 pastoral scenes and, 177-178

predictions of future, 184 real vs. fake smiles and, 163 stories and anecdotes to evoke. 170 surprises and, 173–174 trust related to, 179–180 universality of, 166–167 vivid memories and, 65 Emotions Revealed (Ekman), 166 empathy, 147 errors, 189-201 automatic steps leading to, 101 computer messages indicating, 190-191 considering the consequences of, 196 fundamental attribution, 136–137 HFACS classification of, 199 inevitability of, 190 memory-related, 57, 65 performance and motor-control, 197-198 strategies in correcting, 200-201 stress and the making of, 192–195 Swiss cheese model of, 198 Eternal Sunshine of the Spotless Mind (film), 62 evolutionary perspectives, 6, 110, 123, 132, 177 examples, providing, 85-86 exclusivity and scarcity, 182 expectations, time-related, 90 eyes, life indicated through, 11 See also vision eye-tracking research, 11, 21–22 eyewitness testimonies, 61-62

#### F

facial expressions, 166-167 facial recognition, 10-12 familiarity, 187–188 fear of loss, 187 feedback, flow state and, 93, 94 feelings. See emotions Festinger, Leon, 76, 182 Fishbach, Ayelet, 119 Fitts's law, 72 fixation patterns, 32–33 fixed reinforcement schedules, 120-121 flashbulb memories, 65 Flesch-Kincaid formula, 35 flow state, 93–94 fMRI technology. See brain scans focused attention, 50 fonts decorative, 41 readability of, 40-42 serif vs. sans serif. 40 size of, 43-44 forgetting, 63-64 four-item rule, 52-54

free trials, 77 frequency expectations, 103–104 fundamental attribution errors, 136–137 fusiform face area (FFA), 10, 11

#### G

Gal. David. 77 gaming, 73 Garcia, Stephen, 140 generalizing research, 96 Gentner, Dedre, 78 Geography of Bliss, The (Weiner), 179 Geography of Thought, The (Nisbett), 95 aeon theory, 8–9 Gibson, James, 17 Gilbert, Daniel, 184 goal-gradient effect, 118 Good Samaritan research, 89-90 gorilla video, 21 Greene, David, 127 group decision-making, 216-217 groupthink, 169, 216

#### н

habit formation/change, 138–139 habit-based decisions, 218-219 habituation, information, 100 Haidt, Jonathan, 150 Hancock, Jeff, 154 happiness, 175–178 busyness related to, 175-176 pastoral scenes and, 177–178 predictions of future, 184 trust as predictor of, 179–180 Havas, David, 171 headlines and titles. 37 Heath, Chip, 149 heuristic work, 128 Hillarp, Nils-Ake, 123 Hsee, Christopher, 175 Hubel, David, 13 Hull, Clark, 118 Human Error (Reason), 198 Hyman, Ira, 107 hyperlinks, 19-20, 75

#### I

imagination, 14 imitation, 147, 148 inattention blindness, 21 inclusion errors, 57 incorrect affordances, 17 information chunking, 52, 54 habituation to, 100 InformationIsBeautiful.net, 29, 30 initiation effect, 182 interactions. See social interactions interval reinforcement schedules, 120–121 *Invisible Gorilla, The* (Chabris and Simons), 21, 83 Iyengar, Sheena, 208, 210

#### J

Jack, Rachel, 166 Ji, Daoyun, 60 Johnson-Laird, Philip, 78 joy laughter, 160

#### Κ

Kahn, Peter, 178 Kang, Neung Eun, 200, 201 Kanizsa, Gaetano, 2 Kanwisher, Nancy, 10 Kaplan, Stephen, 178 Kawai, Nobuyuki, 54 Keller, J. M., 70 Kivetz, Ran, 118 Knutson, Brian, 128 Koo, Minjung, 119 Krienen, Fenna, 157 Krug, Steve, 70, 132 Krumhuber, Eva, 163 Kurtzberg, Terri, 154

#### L

Larson, Adam, 5 Larson, Kevin, 34 Latane, Bibb, 220 laughter, 159–161 laziness, 132, 175 LeDoux, Joseph, 166 Lepper, Mark, 127, 208 Lerner, Jennifer, 169 Lim, Nangyeon, 167 loads, 71-73 Fitts's law of, 72 mental resources used by, 71 reasons for increasing, 73 trade-offs related to, 71 Loftus, Elizabeth, 61 long-term memory four-item rule and, 53 repetition and, 55 schemata and, 55-56 Looser, Christine, 11 Loschky, Lester, 5 low-light vision, 3 Lupien, Sonia, 193 lying, 153-155

#### Μ

Mandler, George, 53 Manstead, Antony, 163 mastery as motivator, 130 Matsuzawa, Tetsuro, 54 McCandless, David, 29 medial prefrontal cortex (MPFC), 158 memory, 49-66 brain processes and, 50-51, 55 emotions and, 65 errors of, 57, 65 flashbulb, 65 forgetting and, 63-64 four-item rule and, 52-54 inclusion errors, 57 interesting facts about, 59 long-term, 53, 55-56 phonological coding and, 60 reading viewpoint and, 38 recency and suffix effects, 59 recognition vs. recall tasks and, 57 reconstruction process, 61-62 repetition and, 55 schemata and, 55-56 sleep and, 60 working, 50-51, 52-53, 54 mental models, 78-79 conceptual models vs., 80-81 of frequency expectations, 103 of screen layout, 16 Mental Models (Gentner), 78 Mental Models (Johnson-Laird), 78 mental processing. See thinking mid-brain, 110, 187 Miller, George A., 52 mind wandering, 74-75 mirror neurons, 147, 148, 156 mistakes. See errors Mitchell, Terence, 185 models conceptual, 80-81 mental, 16, 78-79 Mogilner, Cassie, 212 Mojzisch, Andreas, 216 Mondloch, Katherine, 11 monetary rewards, 128 moods affected by color, 30 decision-making influenced by, 214-215 emotions distinguished from, 166 research on changing, 187 moral disengagement theory, 154

Morrell taxonomy, 197 motivation, 117-142 autonomy and, 142 competition and, 140-141 connecting with others as, 128 disaster relief donations and, 137 dopamine system and, 123–126 fundamental attribution errors and, 136–137 goal achievement and, 118-119 habit formation/change and, 138-139 intrinsic vs. extrinsic rewards and, 127-128 progress and mastery in, 129-130 satisficing principle and, 132–134 shortcuts and defaults for, 135 social norms related to, 131 unconscious goal setting and, 127 unpredictability and, 125-126 variable rewards and, 120–122 motor load, 71, 72, 73 motor switching, 72 motor-control errors, 197-198 movement brain processing of, 13 in peripheral vision, 5 Müller-Lyer, Franz, 3 multitasking, 107–109 media use and, 108 mind wandering and, 75 video and test about, 109 music listening to, 181 reading, 33

#### Ν

Naquin, Charles, 153, 154 Nass, Clifford, 108 *Nature of Explanation, The* (Craik), 78 Neisser, Ulric, 65 *Neuro Web Design* (Weinschenk), 76, 110, 187, 220 new brain, 110 Nisbett, Richard, 95, 127 Nolan, Jessica, 131 Norman, Don, 17

#### 0

object recognition, 8–9 old brain, 110, 142 omission errors, 197 online interactions community bonding and, 149 need for laughter in, 160 social rules in, 151–152 operant conditioning, 120–122 Ophir, Eyal, 108 opioid system, 123 optical illusions, 3

#### Ρ

Paap, Kenneth, 32 Panksepp, Jaak, 160 parietal lobe, 90 pastoral scenes, 177–178 pattern recognition reading and, 40-42 visual perception and, 8-9 Pavlov, Ivan, 125 Pavlovian response, 125, 226 perceived affordances, 17, 18–19 performance errors, 197 performance reviews, 154 peripheral vision central vision vs., 5–7 reading and use of, 33 phone conversations lvina in. 154 multitasking during, 107–108 phonological coding, 60 Pierce, Karen, 10 Pink, Daniel, 128, 129, 130 pleasure, 123, 181 Pope, Alexander, 189 prefrontal cortex, 50-51, 94 progress as motivator, 129 progress indicators, 89, 90 progressive disclosure, 68-70 Provine, Robert, 159 proximity of items, 23

#### R

Ramachandran, Vilayanur, 148 ratings and reviews, 220-223 ratio reinforcement schedules, 120-121 Rayner, Keith, 32 reading, 31–48 brain processes and, 38 comprehending and, 35-39 font considerations and, 40–44 letter case and, 32, 33-34 line length and, 46-48 memory related to, 38 pattern recognition in, 40-42 peripheral vision used in, 33 readability calculations and, 35-36 saccade and fixation patterns in, 32–33 text on screen vs. paper, 45 titles and headlines. 37 word shape and, 32 Reason, James, 198

recall tasks, 57 recency effect, 59 recognition facial, 10-12 memory recall vs., 57 pattern, 8-9 reconstructed memories, 61-62 reinforcement, schedules of, 120-122 repetition, memory and, 55 reviews and ratings, 220-223 rewards anticipating vs. getting, 124 goal motivation related to, 118-119 intrinsic vs. extrinsic. 127-128 power of variable, 120-122 rhymes, memory of, 60 rigid explorations, 200 Rodriguez, Alex, 194 Rucker, Derek, 77

#### S

saccades, 32–33 salient cues, 106 Salimpoor, Valorie, 181 satisficing principle, 132–134 scarcity and exclusivity, 182 schemata, 55-56 Schooler, Jonathan, 74 Schwarz, Norbert, 42 screens people's scanning of, 15–16 perceived affordances on, 18-19 reading on paper vs., 45 Seif, Farid, 103 selective attention, 98-99 sensory input sensitivity to, 114-115 working memory vs., 51 serif vs. sans serif fonts, 40 Sesame Street video, 87 shapes, influence of, 3, 13-14 Shappell, Scott, 199 shortcuts and defaults, 135 short-term memory. See working memory Shulz-Hardt, Stefan, 216 sight. See vision signal detection theory, 114–115 signaling events, 104 Sillence, Elizabeth, 179 Simon, Herbert, 132 Simons, Daniel, 21, 83 Skinner, B. F., 120 sleep, memory and, 60 small commitments, 77 smiles, real vs. fake, 162-163

Smith, Madeline, 154 social groups size limit for. 144-145 strong vs. weak ties in, 145–146 social interactions, 143–163 brain responses in, 156–158 honesty and lying in, 153-155 imitation and empathy in, 147-148 laughter as bonding in, 159-161 as motivating factor, 128 real vs. fake smiles in. 162–163 response to friends/relatives in, 157-158 rules of online, 151-152 social group size and, 144–146 synchronous activity and, 149-150 syncing of brains in, 156 social media connections, 145, 158 social norms, 131 social validation. 220-223 Solso, Robert, 98 Song, Hyunjin, 42 sounds, attention-getting, 112–113 St. Claire, Lindsay, 194 Stephens, Greg, 156 storytelling, 82-84 appropriate use of, 84 causation implied in, 83-84 classic themes for, 83 evoking emotions through, 170 structure and format for. 82–83 stress errors made under, 192–195 gender and reactions to, 194 memory performance and, 51, 193 reducing with sweets and sex, 194 strona-tie communities, 145, 146 Stumbling on Happiness (Gilbert), 184 suffix effect, 59 surprises, 173–174 sustained attention, 105 synchronous activity, 149-150 systematic explorations, 200 Szameitat, Diana, 160

#### т

task switching, 107 *Telling Lies* (Ekman), 166 testimonials and ratings, 220 text messages dopamine system and, 126 rate of lying in, 154 thinking, 67–96 categorizing and, 87–88 cognitive dissonance and, 76–77 conceptual models and, 80–81

confirmation bias and, 91–92 cultural differences in, 95-96 examples and, 85-86 flow state and, 93–94 loads related to. 71–73 mental models and, 78–79 mind wandering and, 74-75 progressive disclosure and, 68-70 storytelling and, 82-84 time perception and, 89-90 third-person effect, 222 tickle laughter, 160 Time Paradox, The (Zimbardo and Boyd), 89 time perception, 89–90, 94 titles and headlines. 37 Tor. Avishalom, 140 trial and error explorations, 200 trust, 179-180 tunnel action. 193 typefaces. See fonts

#### U

Ulrich, Roger, 178 Ulrich-Lai, Yvonne, 194 uncertainty, 77, 220 unconscious decision-making, 204–207 unconscious motivation, 127 unconscious selective attention, 98 universal emotions, 166–167 unpredictability, 125–126 uppercase letters, 32, 33–34 USS Vincennes incident, 100

#### V

value-based decisions, 218–219 van der Linden. Dimitri, 196 Van Veen, Vincent, 76 variable rewards, 120–122 video examples provided through, 86 fake smiles detected on. 163 vision. 1-30 affordance cues and, 17–20 brain processes and, 2-4, 13-14 chromostereopsis and, 24 color blindness and, 25-28 color meaning and, 29, 30 eye-tracking research, 11, 21-22 facial recognition and, 10–12 inattention blindness and, 21 item proximity and, 23

low-light situations and, 3 object identification and, 8–9 pattern recognition and, 8–9 peripheral vs. central, 5–7 screen scanning and, 15–16 visual field changes and, 21–22 visual cortex 2D vs. 3D vision and, 4 imagination and activity in, 14 information processed in, 13 visual load, 71, 73

#### W

wandering mind, 74–75 weak-tie communities, 145, 146 websites color-blindness check. 28 cultural color chart, 29, 30 on readability of text, 36, 41 using under stress, 192 Weiner, Eric, 179 Wheatley, T., 11 When Prophecy Fails (Festinger), 76 Wiegmann, Douglas, 199 Wiesel, Torsten, 13 Wilson, Matthew, 60 Wiltermuth, Scott, 149 words brain processing of, 38 reading and the shape of, 32 working memory academic success and, 51 brain processes and, 50–51 four-item rule and, 52-54 sensory input vs., 51 wrong-action errors, 197

#### Х

x-height of fonts, 43

#### Y

Yarbus, Alfred, 22 Yerkes, Robert, 192 Yerkes-Dodson law, 192–193 Yoon, Wan Chul, 200, 201

#### Ζ

Zagefka, Hanna, 137 Zihui, Lu, 95 Zimbardo, Philip, 89